

ZINC OR SIMILAR APPROVED DORMER		ZINC OR SIMILAR APPROVED DORMER
ZINC OR SIMILAR APPROVED DORMER		ZINC OR SIMILAR APPROVED DORMER

Duplex Unit F1				
Name	Proposed Area	DoHPCLG Area Min.		
Duplex F1 - 2 Bed Unit	74.4 m <sup>2</sup>	73.0 m <sup>2</sup>		
Duplex Unit F1 - Space Provision & Room Sizes				
Area Type	Proposed Area	DoHPCLG Area Min.		
Aggregate Bedroom Area	24.5 m <sup>2</sup>	24.4 m <sup>2</sup>		
Aggregate Living Area	32.2 m <sup>2</sup>	30.0 m <sup>2</sup>		
Duplex Unit F1 - Storage Provision				
Area Type	Proposed Area	DoHPCLG Area Min.		
Storage	6.0 m <sup>2</sup>	6.0 m <sup>2</sup>		

Refer to Site Plan for:	<ul><li>Finished floor levels to surve</li><li>Orientation</li><li>Handing of type for each uni</li></ul>	•
Unit Number:		

Duplex Unit F2				
Name	Proposed Area	DoHPCLG Area Min.		
Duplex F2 - 2 Bed Unit	76.35 m <sup>2</sup>	73.0 m <sup>2</sup>		
Duplex U	nit F2 - Space Provision &	Room Sizes		
Area Type	Proposed Area	DoHPCLG Area Min.		
Aggregate Bedroom Area	24.6 m <sup>2</sup>	24.4 m <sup>2</sup>		
Aggregate Living Area	30.3 m <sup>2</sup>	30.0 m <sup>2</sup>		
Du	plex Unit F2 - Storage Prov	vision		
Area Type	Proposed Area	DoHPCLG Area Min.		
Storage	6.0 m <sup>2</sup>	6.0 m <sup>2</sup>		
	<ul><li>Finished floor levels to surve</li><li>Orientation</li><li>Handing of type for each unit</li></ul>	•		
Unit Number:				

Duplex Unit F3				
Name	Proposed Area	DoHPCLG Area Min.		
Duplex F3 - 3 Bed Unit	111.7 m <sup>2</sup>	90.0 m <sup>2</sup>		
Duplex Un	it F3 - Space Provision &	Room Sizes		
Area Type	Proposed Area	DoHPCLG Area Min.		
Aggregate Bedroom Area	32.8 m <sup>2</sup>	31.5 m <sup>2</sup>		
Aggregate Living Area	39.1 m <sup>2</sup>	34.0 m <sup>2</sup>		
Duplex Unit F3 - Storage Provision				
Area Type	Proposed Area	DoHPCLG Area Min.		
Storage	10.8 m <sup>2</sup>	9.0 m <sup>2</sup>		
Refer to Site Plan for: - Finished floor levels to survey datum - Orientation - Handing of type for each unit				
Unit Number:				

### Notes

Levels shown are relative to 0.00 FFL of the unit type. Refer to Architects Site Plan Drawing PL02 for specific FFLs of each unit relative to Malin Head datum

Do not scale from this drawing.

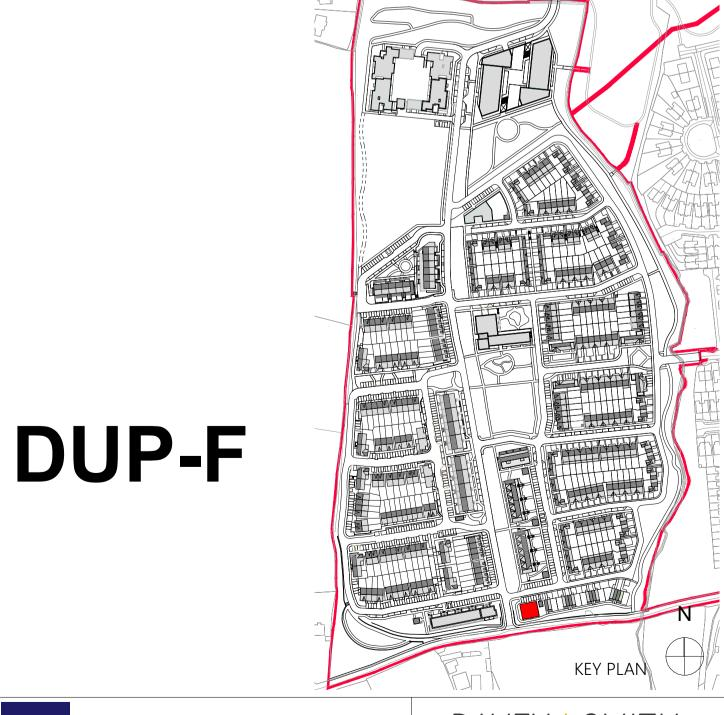
Use figured dimensions only.

All errors and omissions to be reported to the Architect.

This drawing is to be read in conjunction with relevant consultant's drawings.

This drawing is for planning purposes only and not for construction. This drawing or design may not be reproduced without permission.

NOTES ON FINISHES: TO BE FINISHED IN SLATE OR CONCRETE ROOF ROOF: TILES IN SELECTED COLOUR OR SIMILAR APPROVED SELECTED CLAY BRICKWORK WHERE INDICATED WALLS: OTHERWISE SELECTED SELF-COLOURED RENDER JOINERY: ALL WINDOWS AND DOORS, FRAMES AND LEAFS TO BE ALUMINIUM POWDER COATED TO APPROVED COLOUR OR UPVC OR PAINTED TIMBER TO APPROVED COLOUR. OBSCURE GLAZING WHERE INDICATED TO SENSITIVE WINDOWS. RAINWATER GOODS: GUTTERS, DOWNPIPES AND FIXINGS TO BE uPVC OR ALUMINIUM POWDER COATED TO SELECTED COLOUR TO MATCH ROOF SLATES. SOLAR PANELS: INDICATIVE SOLAR PANEL POSITION, FINAL SOLAR PANEL POSITION DEPENDS ON HOUSE ORIENTATION. THE SOLAR PANELS INDICATED ARE A PROVISIONAL OPTION TO SATISFY RENEWABLE ENERGY REQUIREMENTS OF BUILDING REGULATIONS PART L. SOLAR PANELS MAY BE OMITTED IN FAVOUR OF ALTERNATIVE RENEWABLE ENERGY OPTIONS.



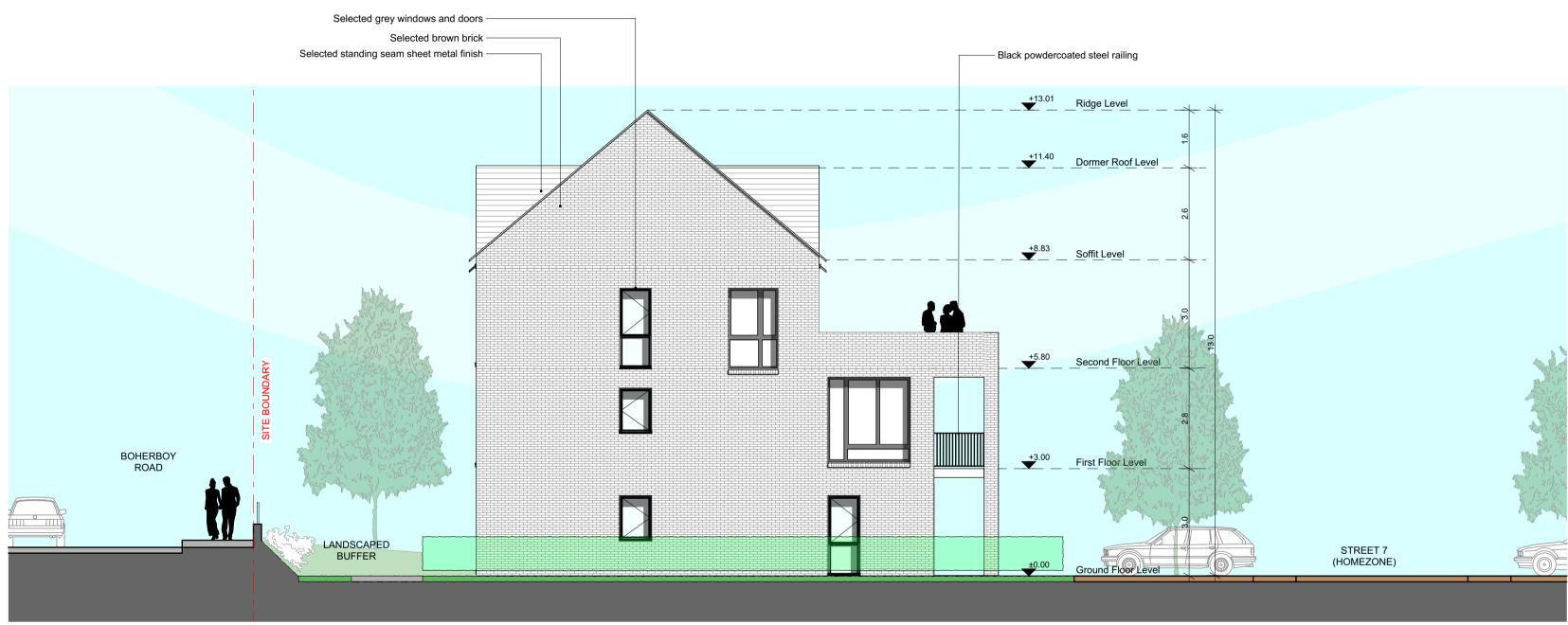
Planning Application

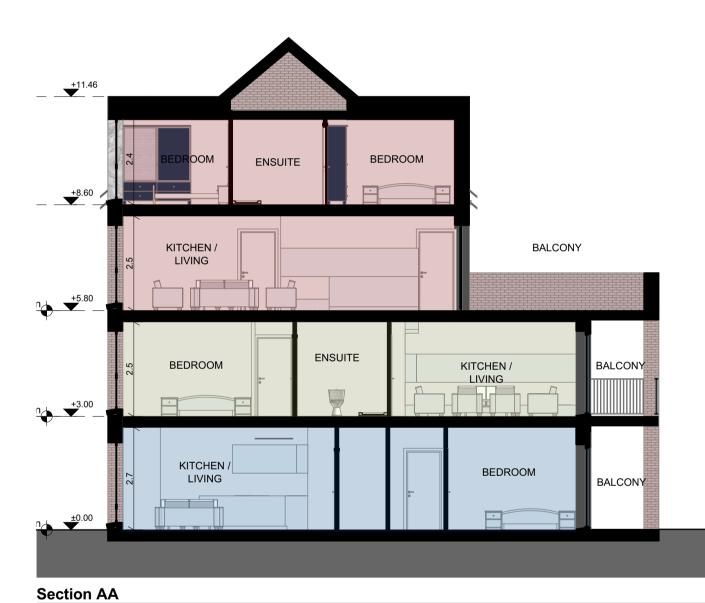
DAVEY+SMITH ARCHITECTS | 13 SEAPOINT BUILDING, 44/45 CLONTARF ROAD, CLONTARF, DUBLIN 3 | PH: 01 2447638 | EMAIL: info@davey-smith.com | WEB: www.davey-smith.com |

Layout ID: DUPF01 - DUPLEX BLOCK F
Project: Boherboy

Drawing Name: FLOOR PLANS







**East Elevation** 



# **West Elevation**

### Notes

Levels shown are relative to 0.00 FFL of the unit type. Refer to Architects Site Plan Drawing PL02 for specific FFLs of each unit relative to Malin Head datum

Do not scale from this drawing.

Use figured dimensions only.

All errors and omissions to be reported to the Architect.

This drawing is to be read in conjunction with relevant consultant's drawings.

This drawing is for planning purposes only and not for construction. This drawing or design may not be reproduced without permission.

NOTES ON FINISHES:

WALLS:

JOINERY:

WINDOWS.

TO BE FINISHED IN SLATE OR CONCRETE ROOF ROOF:

TILES IN SELECTED COLOUR OR SIMILAR APPROVED

SELECTED CLAY BRICKWORK WHERE INDICATED OTHERWISE SELECTED SELF-COLOURED RENDER

> ALL WINDOWS AND DOORS, FRAMES AND LEAFS TO BE ALUMINIUM POWDER COATED TO APPROVED COLOUR

> OR UPVC OR PAINTED TIMBER TO APPROVED COLOUR.

OBSCURE GLAZING WHERE INDICATED TO SENSITIVE

RAINWATER GOODS: GUTTERS, DOWNPIPES AND FIXINGS TO BE uPVC OR ALUMINIUM POWDER COATED TO SELECTED COLOUR

TO MATCH ROOF SLATES.

SOLAR PANELS: INDICATIVE SOLAR PANEL POSITION, FINAL SOLAR

PANEL POSITION DEPENDS ON HOUSE ORIENTATION. THE SOLAR PANELS INDICATED ARE A PROVISIONAL OPTION TO SATISFY RENEWABLE ENERGY

REQUIREMENTS OF BUILDING REGULATIONS PART L. SOLAR PANELS MAY BE OMITTED IN FAVOUR OF ALTERNATIVE RENEWABLE ENERGY OPTIONS.



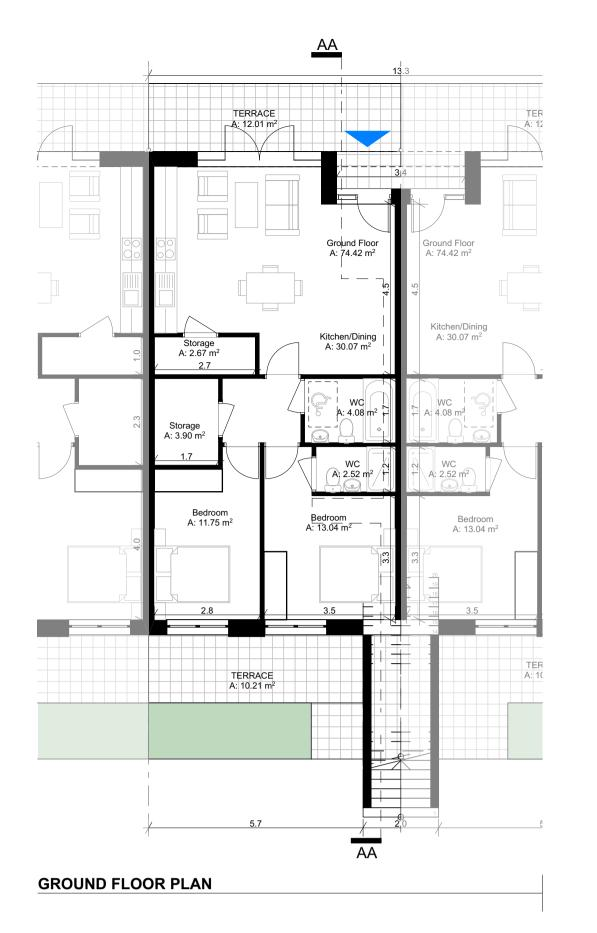


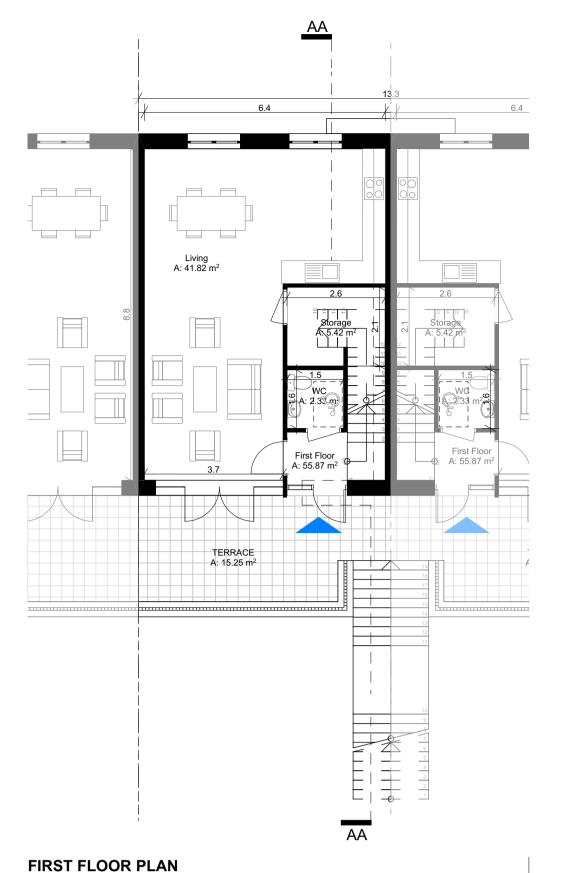
Drawing Name: **ELEVATIONS** 

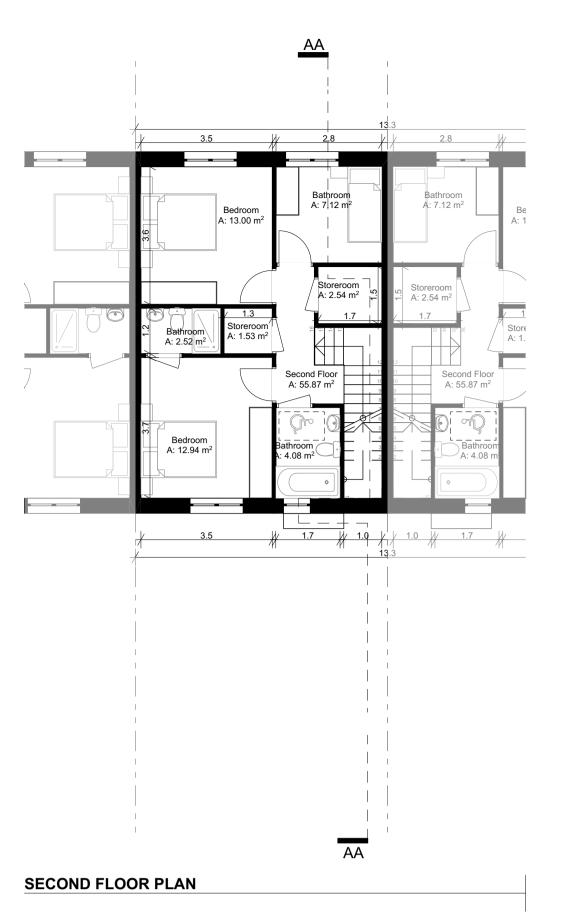
DAVEY + SMITH Planning Application ARCHITECTS

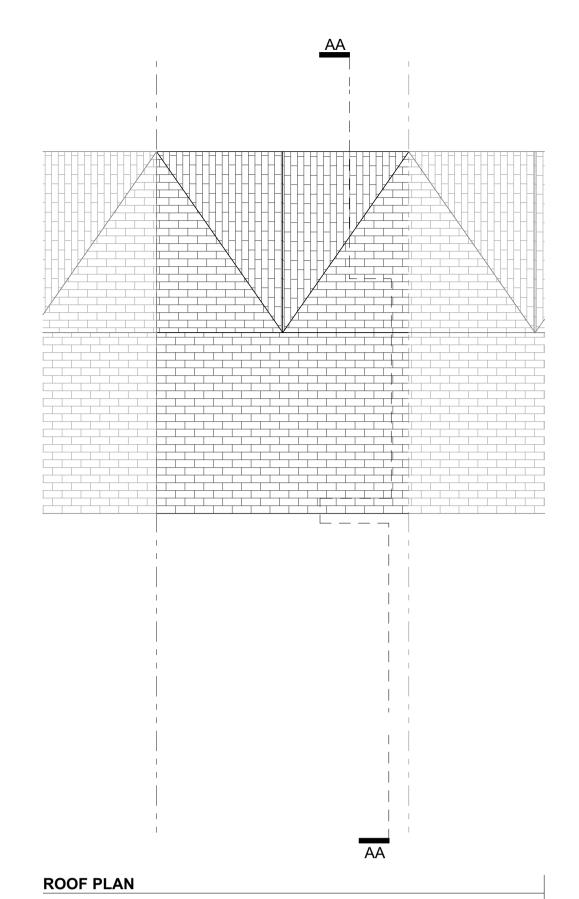
DAVEY+SMITH ARCHITECTS I 13 SEAPOINT BUILDING, 44/45 CLONTARF ROAD, CLONTARF, DUBLIN 3 I PH: 01 2447638 I EMAIL: info@davey-smith.com I WEB: www.davey-smith.com Layout ID: DUPF02 DUPLEX BLOCK F-Project: Boherboy

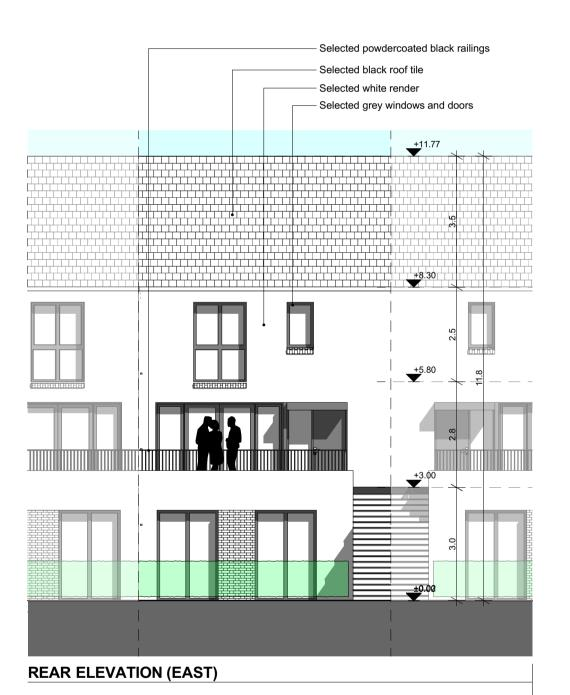
THIS DRAWING TO BE READ IN CONJUNCTION WITH RELEVANT CONSULTANTS DRAWINGS - NOTIFY ARCHITECTS OF ANY DISCREPANCIES - CHECK DIMENSIONS ON-SITE - USE FIGURE DIMENSIONS ONLY - COPYRIGHT RESERVED FOR DAVEY & SMITH ARCHITECTS LTD















Duplex Block A - 2	Bed / 4 Person Unit - Grou	ınd Floor - Mid Terrace		
Name	Proposed Area	DoHPCLG Area Min.		
Unit G1- 2 Bed Unit	74.4 m <sup>2</sup>	73.0 m <sup>2</sup>		
2 Bed / 4 Person Unit - Space Provision & Room Sizes  Area Type Proposed Area DoHPCLG Area Min.				
Aggregate Bedroom Area	24.8 m <sup>2</sup>	24.4 m <sup>2</sup>		
Aggregate Living Area	30.0m <sup>2</sup>	30.0 m <sup>2</sup>		
2 Bed / 4 Person Unit - Storage Provision				
Area Type	Proposed Area	DoHPCLG Area Min.		
Storage	6.6 m <sup>2</sup>	6.0 m <sup>2</sup>		

Duplex Block A - 3 E	Bed / 5 Person Unit - First	Floor - Mid Terrace		
Name	Proposed Area	DoHPCLG Area Min.		
Unit G2 - 3 Bed Unit	111.75 m <sup>2</sup>	90.0 m <sup>2</sup>		
3 Bed / 5 Person Unit - Space Provision & Room Sizes				
Area Type	Proposed Area	DoHPCLG Area Min.		
Aggregate Bedroom Area	32.7 m <sup>2</sup>	31.5 m <sup>2</sup>		
Aggregate Living Area	41.8 m <sup>2</sup>	34.0 m <sup>2</sup>		
3 Bed / 5 Person Unit - Storage Provision				
Area Type	Proposed Area	DoHPCLG Area Min.		
Storage	9.5 m <sup>2</sup>	9.0 m <sup>2</sup>		

Refer to Site Plan for: - Finished floor levels to survey datum Orientation - Handing of type for each unit

### Notes

Refer to Architects Site Plan Drawing PL02 for North orientation of each units and handing.

Levels on unit type drwaings are given relative to 0.00 FFL of the unit type. Refer to Architects Site Plan Drawing PL02 for specific FFLs of each unit relative to Malin Head datum level.

Do not scale from this drawing.

Use figured dimensions only.

JOINERY:

SOLAR PANELS:

All errors and omissions to be reported to the Architect.

This drawing is to be read in conjunction with relevant consultant's drawings.

This drawing is for planning purposes only and not for construction. This drawing or design may not be reproduced without permission.

NOTES ON FINISHES: ROOF: TO BE FINISHED IN SLATE OR CONCRETE ROOF TILES IN SELECTED COLOUR OR SIMILAR APPROVED WALLS: SELECTED CLAY BRICKWORK WHERE INDICATED

> OTHERWISE SELECTED SELF-COLOURED RENDER ALL WINDOWS AND DOORS, FRAMES AND LEAFS TO BE

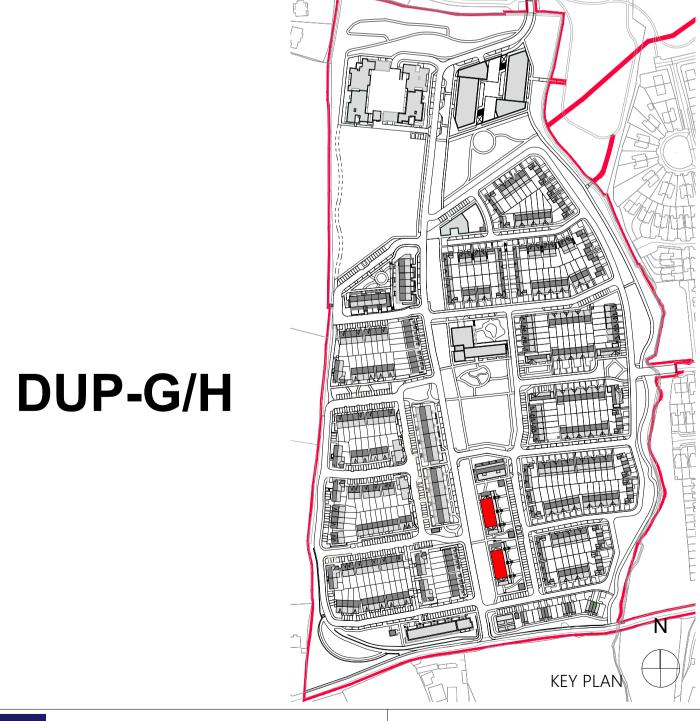
ALUMINIUM POWDER COATED TO APPROVED COLOUR OR UPVC OR PAINTED TIMBER TO APPROVED COLOUR. OBSCURE GLAZING WHERE INDICATED TO SENSITIVE

WINDOWS. RAINWATER GOODS: GUTTERS, DOWNPIPES AND FIXINGS TO BE uPVC OR

ALUMINIUM POWDER COATED TO SELECTED COLOUR TO MATCH ROOF SLATES.

> INDICATIVE SOLAR PANEL POSITION, FINAL SOLAR PANEL POSITION DEPENDS ON HOUSE ORIENTATION. THE SOLAR PANELS INDICATED ARE A PROVISIONAL OPTION TO SATISFY RENEWABLE ENERGY REQUIREMENTS OF BUILDING REGULATIONS PART L. SOLAR PANELS MAY BE OMITTED IN FAVOUR OF

ALTERNATIVE RENEWABLE ENERGY OPTIONS.



**Planning Application** DAVEY+SMITH ARCHITECTS I 13 SEAPOINT BUILDING, 44/45 CLONTARF ROAD, CLONTARF, DUBLIN 3 | PH: 01 2447638 | EMAIL: info@davey-smith.com | WEB: www.davey-smith.com

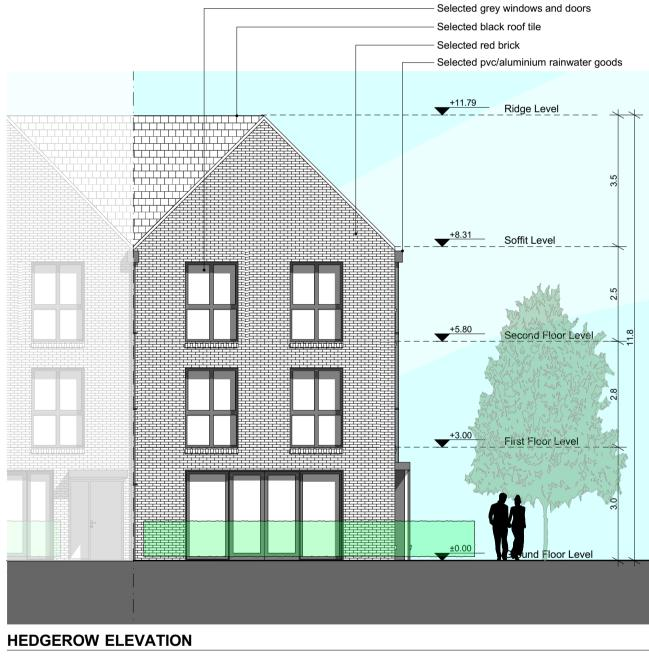
DAVEY + SMITH ARCHITECTS

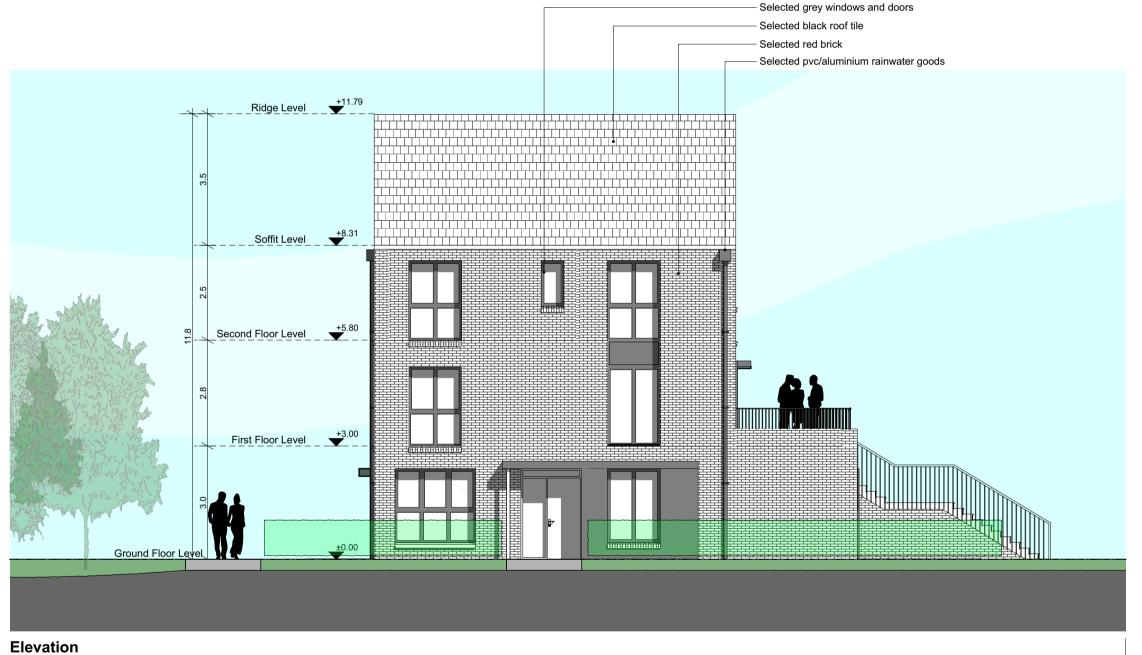
Layout ID: DUGH01 - DUPLEX BLOCK G&H MID TERRACE-Project: **Boherboy** Drawing Name: FLOOR PLANS ELEVATIONS & SECTIONS





PARK (EAST) ELEVATION





Duplex Block - G	- Unit G3 - Ground Floor	(2 Bed) - End Entry		
Name	Proposed Area	DoHPCLG Area Min.		
Unit G3- 2 Bed Unit	77.2 m <sup>2</sup>	73.0 m <sup>2</sup>		
Unit G3 - Space Provision & Room Sizes				
Area Type	Proposed Area	DoHPCLG Area Min.		
Aggregate Bedroom Area	24.57 m <sup>2</sup>	24.4 m <sup>2</sup>		
Aggregate Living Area	33.5m <sup>2</sup>	30.0 m <sup>2</sup>		
Unit G3 - Storage Provision				
Area Type	Proposed Area	DoHPCLG Area Min.		
Storage	6.0 m <sup>2</sup>	6.0 m <sup>2</sup>		

Duplex Block - G	- Unit G4 - First Floor (3	Bed) - End Type
Name	Proposed Area	DoHPCLG Area Min.
Duplex Block D-G/H - 3 Bed Unit	111.75 m <sup>2</sup>	90.0 m <sup>2</sup>
Unit G4 - Space Provision & Room Sizes		
Area Type	Proposed Area	DoHPCLG Area Min.
Aggregate Bedroom Area	34.2 m <sup>2</sup>	31.5 m <sup>2</sup>
Aggregate Living Area	41.8 m <sup>2</sup>	34.0 m <sup>2</sup>
l	Jnit G4 - Storage Provis	ion
Area Type	Proposed Area	DoHPCLG Area Min.

Refer to Site Plan for:	- Finished floor levels to survey datum
	- Orientation
	- Handing of type for each unit



**CROSS SECTION** 

Refer to Architects Site Plan Drawing PL02 for North orientation of each units and handing.

Levels on unit type drwaings are given relative to 0.00 FFL of the unit type. Refer to Architects Site Plan Drawing PL02 for specific FFLs of each unit relative to Malin Head datum level.

Do not scale from this drawing.

Use figured dimensions only.

All errors and omissions to be reported to the Architect.

This drawing is to be read in conjunction with relevant consultant's drawings.

This drawing is for planning purposes only and not for construction. This drawing or design may not be reproduced without permission.

NOTES ON FINISHES:

ROOF:

TO BE FINISHED IN SLATE OR CONCRETE ROOF TILES IN SELECTED COLOUR OR SIMILAR APPROVED

WALLS:

SELECTED CLAY BRICKWORK WHERE INDICATED OTHERWISE SELECTED SELF-COLOURED RENDER

JOINERY:

ALL WINDOWS AND DOORS, FRAMES AND LEAFS TO BE

ALUMINIUM POWDER COATED TO APPROVED COLOUR OR UPVC OR PAINTED TIMBER TO APPROVED COLOUR. OBSCURE GLAZING WHERE INDICATED TO SENSITIVE

WINDOWS.

RAINWATER GOODS:

GUTTERS, DOWNPIPES AND FIXINGS TO BE uPVC OR ALUMINIUM POWDER COATED TO SELECTED COLOUR

TO MATCH ROOF SLATES.

SOLAR PANELS:

INDICATIVE SOLAR PANEL POSITION, FINAL SOLAR PANEL POSITION DEPENDS ON HOUSE ORIENTATION. THE SOLAR PANELS INDICATED ARE A PROVISIONAL OPTION TO SATISFY RENEWABLE ENERGY REQUIREMENTS OF BUILDING REGULATIONS PART L. SOLAR PANELS MAY BE OMITTED IN FAVOUR OF ALTERNATIVE RENEWABLE ENERGY OPTIONS.



**DUP-G/H END TYPE** 

KEY PLAN

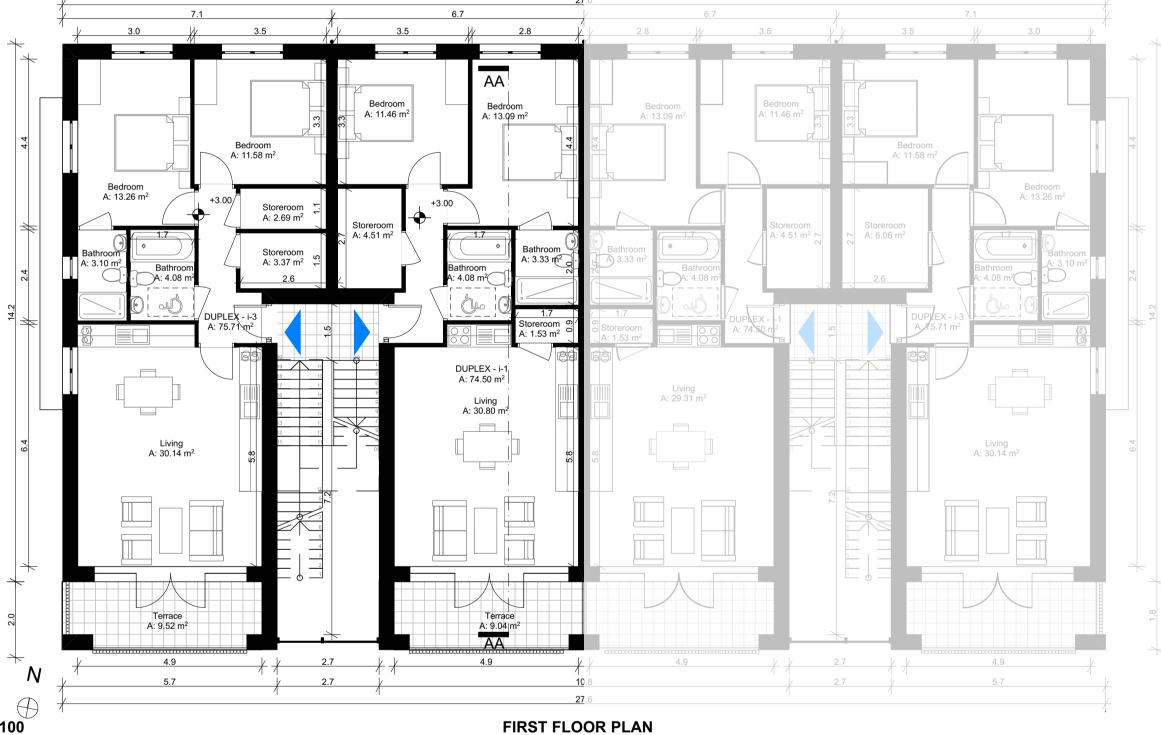
Planning Application

Drawing Name: Floor Plans sections & elevations

DAVEY + SMITH ARCHITECTS

DAVEY+SMITH ARCHITECTS I 13 SEAPOINT BUILDING, 44/45 CLONTARF ROAD, CLONTARF, DUBLIN 3 I PH: 01 2447638 I EMAIL: info@davey-smith.com I WEB: www.davey-smith.com | Scale: 1:100, 1:3.45 | Job No: D2006 | Series: PLANNING | Date: 21/03/2022 Layout ID: DUGH02 - DUPLEX BLOCK G+H END UNIT Project: Boherboy





Duplex Block i - Unit i1 - Mid Tce (2 Bed)				
Name	Proposed Area	DoHPCLG Area Min.		
Unit i1 - 2 Bed Unit	74.5 m <sup>2</sup>	73.0 m <sup>2</sup>		
Unit i1 - Space Provision & Room Sizes				
Area Type	Proposed Area	DoHPCLG Area Min.		
Aggregate Bedroom Area	24.6 m <sup>2</sup>	24.4 m <sup>2</sup>		
Aggregate Living Area	$30.0 \text{ m}^2$	30.0 m <sup>2</sup>		
Unit i1 - Storage Provision				
Area Type	Proposed Area	DoHPCLG Area Min.		
Storage	6.0 m <sup>2</sup>	6.0 m <sup>2</sup>		

Duplex Block i - Unit i2 - Ground Floor - End Type - (2 Bed)				
Name	Proposed Area	DoHPCLG Area Min.		
Unit i2 - 2 Bed Unit	76.4 m <sup>2</sup>	73.0 m <sup>2</sup>		
Unit i2 - Space Provision & Room Sizes				
Area Type	Proposed Area	DoHPCLG Area Min.		
Aggregate Bedroom Area	25.5 m <sup>2</sup>	24.4 m <sup>2</sup>		
Aggregate Living Area	30.4 m <sup>2</sup>	30.0 m <sup>2</sup>		
Unit i2 - Storage Provision				
Area Type	Proposed Area	DoHPCLG Area Min.		
Storage	6.0 m <sup>2</sup>	6.0 m <sup>2</sup>		

Duplex Block	i - Unit i3 - First Floor - End	d Type - (2 Bed)	
Name	Proposed Area	DoHPCLG Area Min.	
Unit i3 - 2 Bed Unit	75.7 m <sup>2</sup>	73.0 m <sup>2</sup>	
Unit i3 - Space Provision & Room Sizes			
Area Type	Proposed Area	DoHPCLG Area Min.	
Aggregate Bedroom Area	24.8 m <sup>2</sup>	24.4 m <sup>2</sup>	
Aggregate Living Area	30.1 m <sup>2</sup>	30.0 m <sup>2</sup>	
	Unit i3 - Storage Provisio	n	
Area Type	Proposed Area	DoHPCLG Area Min.	
Storage	6.0 m <sup>2</sup>	6.0 m <sup>2</sup>	

1:100

1:100

Duplex Block	i - Unit i4 - Second Floor - I	Mid Tce - (3 Bed)		
Name	Proposed Area	DoHPCLG Area Min.		
Unit i4 - 3 Bed Unit	106.6 m <sup>2</sup>	90.0 m <sup>2</sup>		
Unit	i4 - Space Provision & Roo	m Sizes		
Area Type Proposed Area DoHPCLG Area Min.				
Aggregate Bedroom Area	32.2 m <sup>2</sup>	31.5m <sup>2</sup>		
Aggregate Living Area	35.4 m <sup>2</sup>	34.0 m <sup>2</sup>		
	Unit i4 - Storage Provisio	n		
Area Type Proposed Area DoHPCLG Area Min.				
Storage	9.6 m <sup>2</sup>	9.0 m <sup>2</sup>		

Duplex Block	i - Unit i5 - Second Floor -	Mid Tce - (3 Bed)	
Name	Proposed Area	DoHPCLG Area Min.	
Unit i5 - 3 Bed Unit	109.3 m <sup>2</sup>	90.0 m <sup>2</sup>	
Unit i5 - Space Provision & Room Sizes			
Area Type Proposed Area DoHPCLG Area Min.			
Aggregate Bedroom Area	33.5 m <sup>2</sup>	31.5m <sup>2</sup>	
Aggregate Living Area	36.0 m <sup>2</sup>	34.0 m <sup>2</sup>	
	Unit i5 - Storage Provision	on	
Area Type	Proposed Area	DoHPCLG Area Min.	

THIRD FLOOR PLAN

**ROOF PLAN** 

INDICATIVE SOLAR PANEL POSITION, FINAL SOLAR PANEL POSITION DEPENDS ON HOUSE ORIENTATION. THE SOLAR

POSITION DEPENDS ON HOUSE UNIENTATION. THE SUCAR PANELS INDICATED ARE A PROVISIONAL OPTION TO SATISFY RENEWABLE ENERGY REQUIREMENTS OF BUILDING REGULATIONS PART L. SOLAR PANELS MAY BE OMITTED IN FAVOUR OF ALTERNATIVE RENEWABLE ENERGY OPTIONS.

Notes

Refer to Architects Site Plan Drawing PL02 for North orientation of each units and handing.

Levels on unit type drwaings are given relative to 0.00 FFL of the unit type. Refer to Architects Site Plan Drawing PL02 for specific FFLs of each unit relative to Malin Head datum level.

Do not scale from this drawing.

Use figured dimensions only.

All errors and omissions to be reported to the Architect.

This drawing is to be read in conjunction with relevant consultant's drawings.

This drawing is for planning purposes only and not for construction.

This drawing or design may not be reproduced without permission.

NOTES ON FINISHES:

ROOF:

TO BE FINISHED IN SLATE OR CONCRETE ROOF
TILES IN SELECTED COLOUR OR SIMILAR APPROVED

WALLS:

SELECTED CLAY BRICKWORK WHERE INDICATED OTHERWISE SELECTED SELF-COLOURED RENDER

JOINERY:

ALL WINDOWS AND DOORS, FRAMES AND LEAFS TO BE ALUMINIUM POWDER COATED TO APPROVED COLOUR OR UPVC OR PAINTED TIMBER TO APPROVED COLOUR. OBSCURE GLAZING WHERE INDICATED TO SENSITIVE

WINDOWS.

RAINWATER GOODS:

GUTTERS, DOWNPIPES AND FIXINGS TO BE uPVC OR ALUMINIUM POWDER COATED TO SELECTED COLOUR

TO MATCH ROOF SLATES.

SOLAR PANELS:

INDICATIVE SOLAR PANEL POSITION, FINAL SOLAR PANEL POSITION DEPENDS ON HOUSE ORIENTATION. THE SOLAR PANELS INDICATED ARE A PROVISIONAL OPTION TO SATISFY RENEWABLE ENERGY REQUIREMENTS OF BUILDING REGULATIONS PART L. SOLAR PANELS MAY BE OMITTED IN FAVOUR OF ALTERNATIVE RENEWABLE ENERGY OPTIONS.

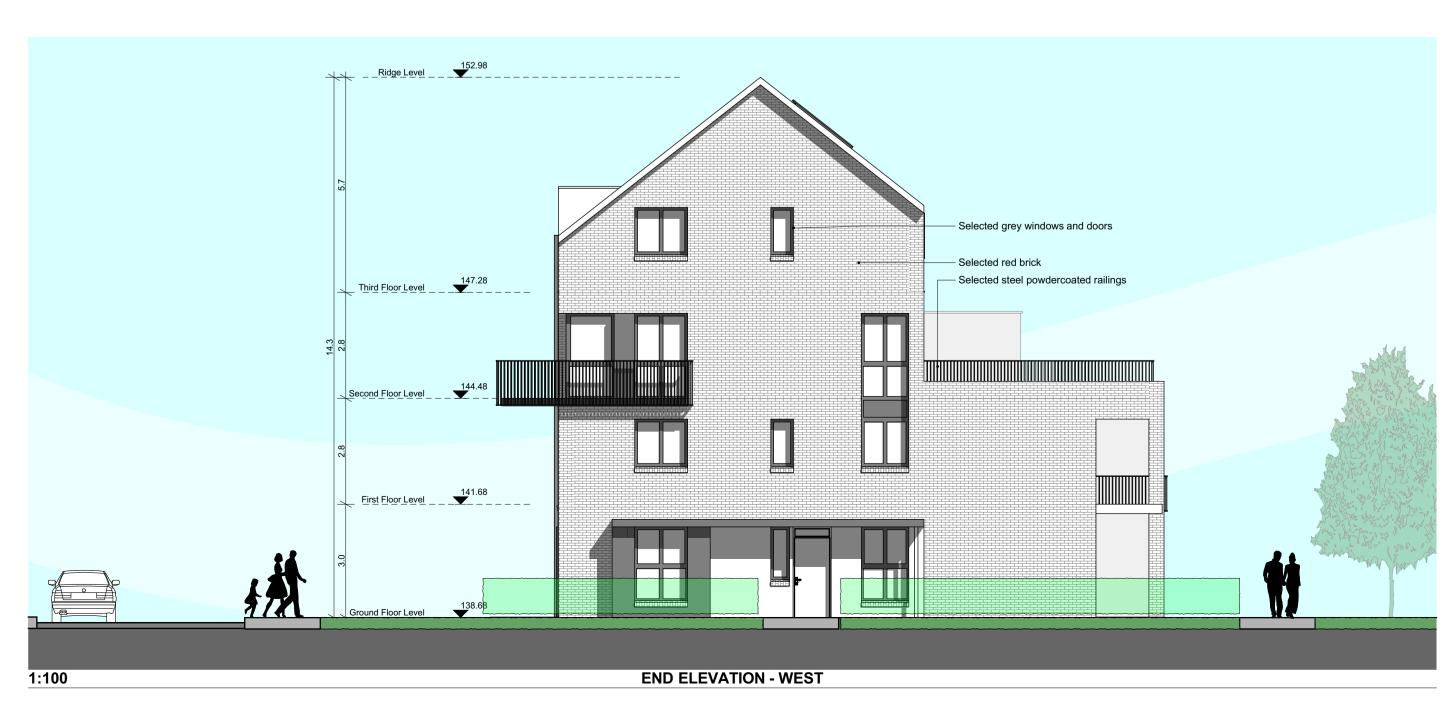
DUP-I



AI	Planning Application	DAVEY 4	
/ITH ARCH	ITECTS I 13 SEAPOINT BUILDING, 44/45 CLONTARF ROAD, CLONTARF, DUBLIN 3   PH: 01 244763	88 I EMAIL: info@davey-smith.com	w.davey-smith.com
DUF	PI01 - DUPLEX BLOCK I-		Scale: AS SHOWN
			Job No: D2006
Bohe	rboy		Series: PLANNING Date: 21/03/2022
Name: <b>F</b>	loor Plans		Status: Planning







Refer to Architects Site Plan Drawing PL02 for North orientation of each units and handing.

Levels on unit type drwaings are given relative to 0.00 FFL of the unit type. Refer to Architects Site Plan Drawing PL02 for specific FFLs of each unit relative to Malin Head datum level.

Do not scale from this drawing.

Use figured dimensions only.

All errors and omissions to be reported to the Architect.

This drawing is to be read in conjunction with relevant consultant's drawings.

This drawing is for planning purposes only and not for construction. This drawing or design may not be reproduced without permission.

NOTES ON FINISHES:

ROOF:

TO BE FINISHED IN SLATE OR CONCRETE ROOF TILES IN SELECTED COLOUR OR SIMILAR APPROVED

WALLS:

SELECTED CLAY BRICKWORK WHERE INDICATED OTHERWISE SELECTED SELF-COLOURED RENDER

JOINERY:

WINDOWS.

ALL WINDOWS AND DOORS, FRAMES AND LEAFS TO BE ALUMINIUM POWDER COATED TO APPROVED COLOUR

OR UPVC OR PAINTED TIMBER TO APPROVED COLOUR. OBSCURE GLAZING WHERE INDICATED TO SENSITIVE

RAINWATER GOODS:

GUTTERS, DOWNPIPES AND FIXINGS TO BE uPVC OR ALUMINIUM POWDER COATED TO SELECTED COLOUR

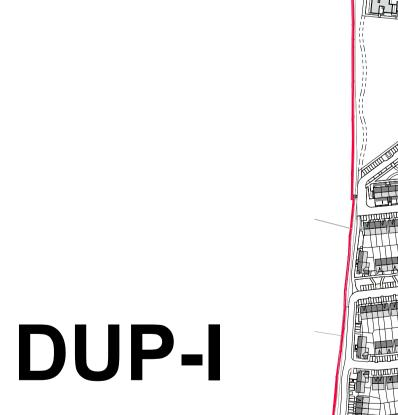
TO MATCH ROOF SLATES.

SOLAR PANELS:

PANEL POSITION DEPENDS ON HOUSE ORIENTATION. THE SOLAR PANELS INDICATED ARE A PROVISIONAL OPTION TO SATISFY RENEWABLE ENERGY REQUIREMENTS OF BUILDING REGULATIONS PART L. SOLAR PANELS MAY BE OMITTED IN FAVOUR OF

ALTERNATIVE RENEWABLE ENERGY OPTIONS.

INDICATIVE SOLAR PANEL POSITION, FINAL SOLAR





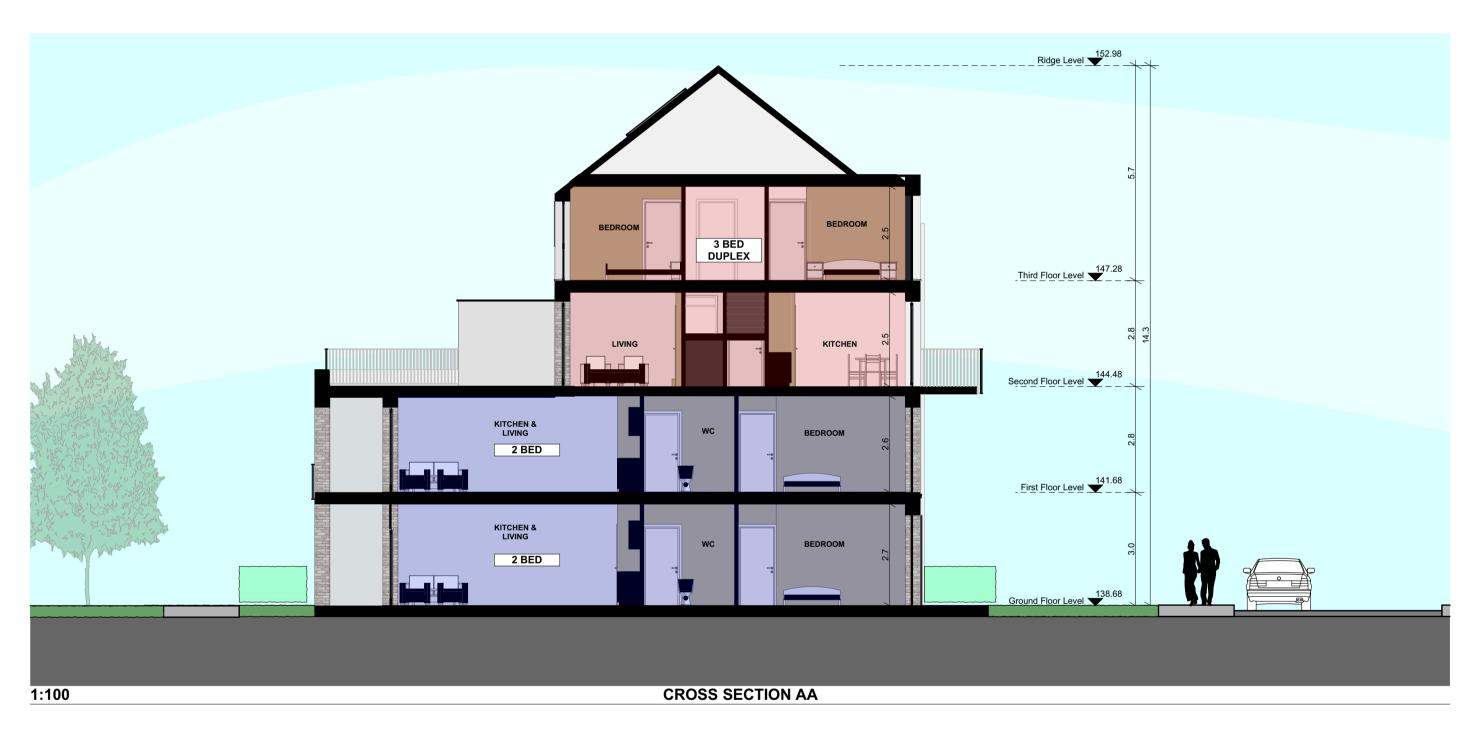
Planning Application

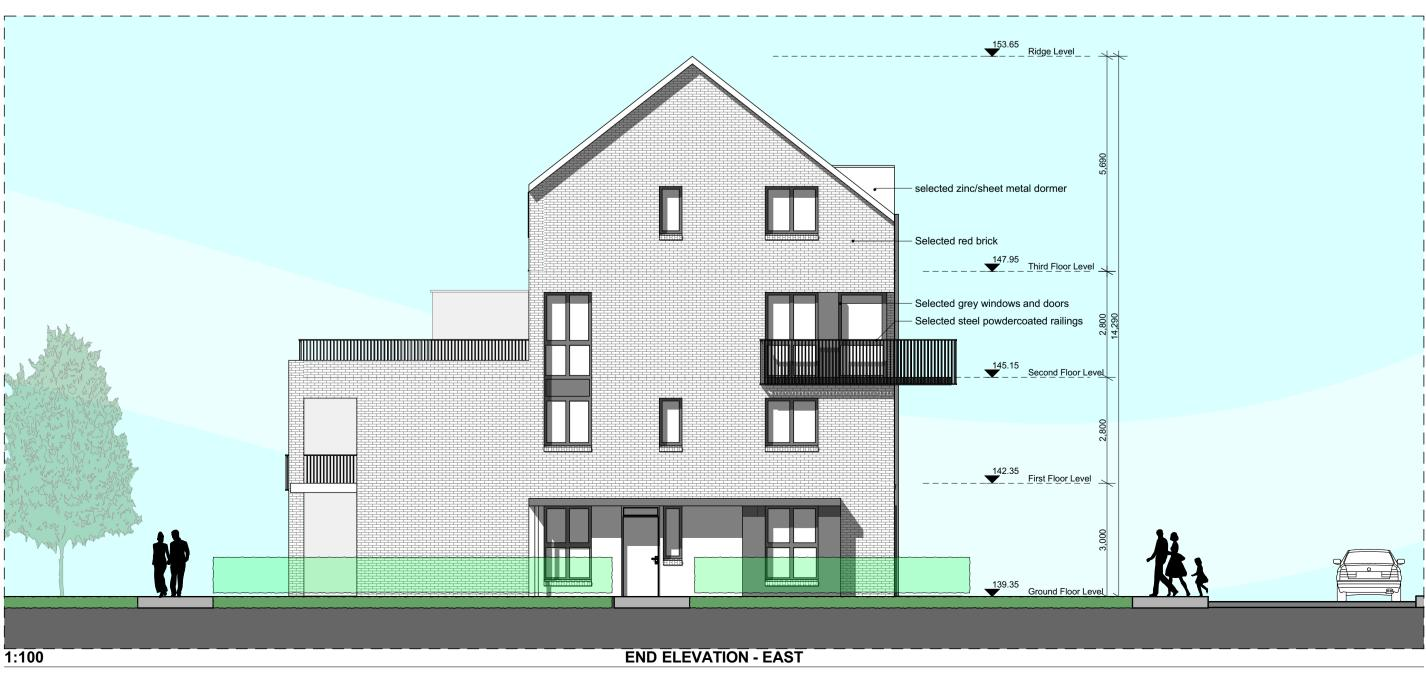
DAVEY + SMITH ARCHITECTS

KEY PLAN

DAVEY+SMITH ARCHITECTS I 13 SEAPOINT BUILDING, 44/45 CLONTARF ROAD, CLONTARF, DUBLIN 3 | PH: 01 2447638 | EMAIL: info@davey-smith.com | WEB: www.davey-smith.com Layout ID: DUPI02 - DUPLEX BLOCK I-Project: **Boherboy** 

Drawing Name: **Sections, Elevations** 





Refer to Architects Site Plan Drawing PL02 for North orientation of each units and

Levels on unit type drwaings are given relative to 0.00 FFL of the unit type. Refer to Architects Site Plan Drawing PL02 for specific FFLs of each unit relative to Malin Head datum level.

Do not scale from this drawing.

Use figured dimensions only.

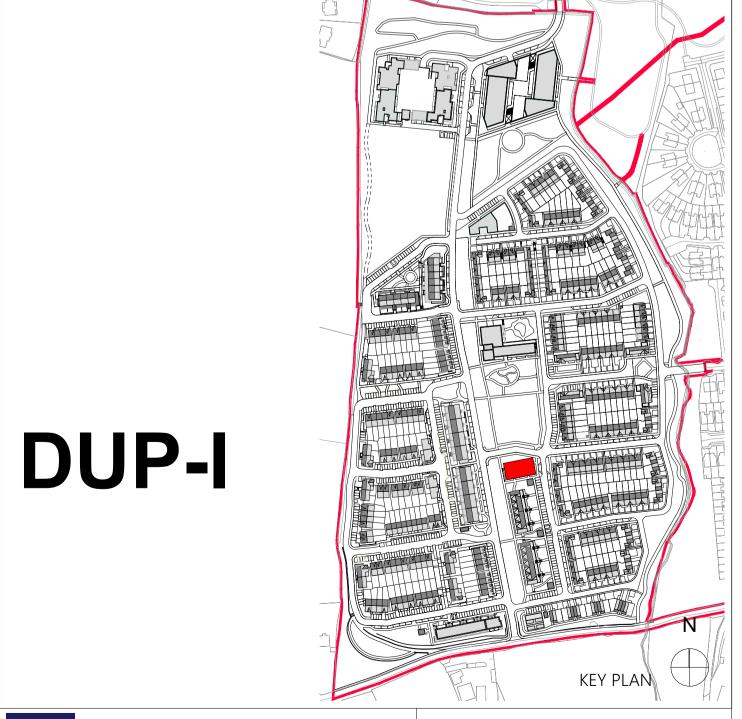
All errors and omissions to be reported to the Architect.

This drawing is to be read in conjunction with relevant consultant's drawings.

This drawing is for planning purposes only and not for construction.

This drawing or design may not be reproduced without permission.

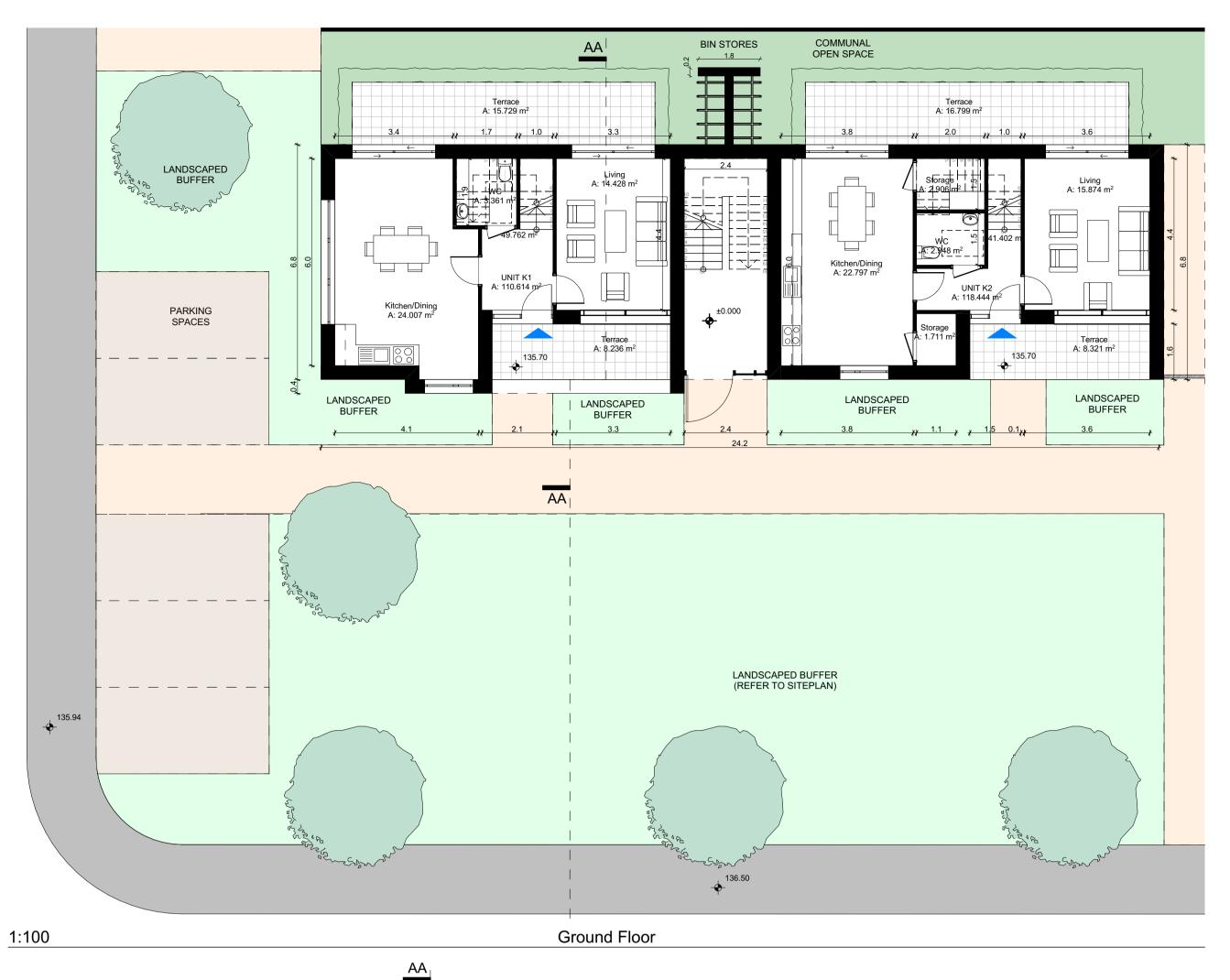
NOTES ON FINISHES:	
ROOF:	TO BE FINISHED IN SLATE OR CONCRETE ROOF TILES IN SELECTED COLOUR OR SIMILAR APPROVED
WALLS:	SELECTED CLAY BRICKWORK WHERE INDICATED OTHERWISE SELECTED SELF-COLOURED RENDER
JOINERY:	ALL WINDOWS AND DOORS, FRAMES AND LEAFS TO BE ALUMINIUM POWDER COATED TO APPROVED COLOUR OR UPVC OR PAINTED TIMBER TO APPROVED COLOUR. OBSCURE GLAZING WHERE INDICATED TO SENSITIVE
WINDOWS.	
RAINWATER GOODS:	GUTTERS, DOWNPIPES AND FIXINGS TO BE uPVC OR ALUMINIUM POWDER COATED TO SELECTED COLOUR TO MATCH ROOF SLATES.
SOLAR PANELS:	INDICATIVE SOLAR PANEL POSITION, FINAL SOLAR PANEL POSITION DEPENDS ON HOUSE ORIENTATION. THE SOLAR PANELS INDICATED ARE A PROVISIONAL OPTION TO SATISFY RENEWABLE ENERGY REQUIREMENTS OF BUILDING REGULATIONS PART L. SOLAR PANELS MAY BE OMITTED IN FAVOUR OF ALTERNATIVE RENEWABLE ENERGY OPTIONS.

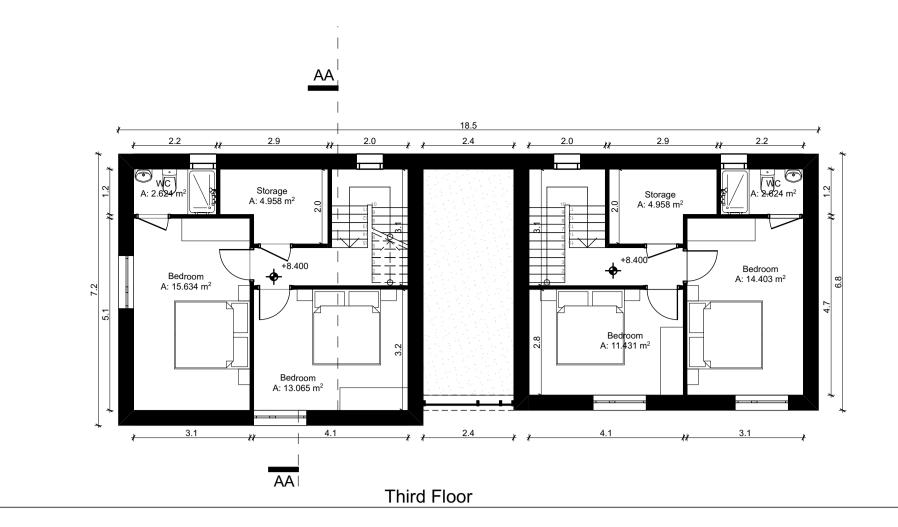


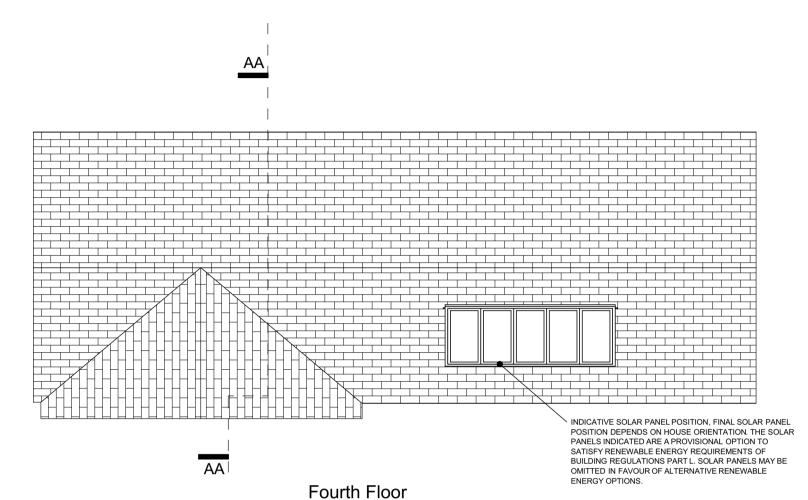
**Planning Application** 

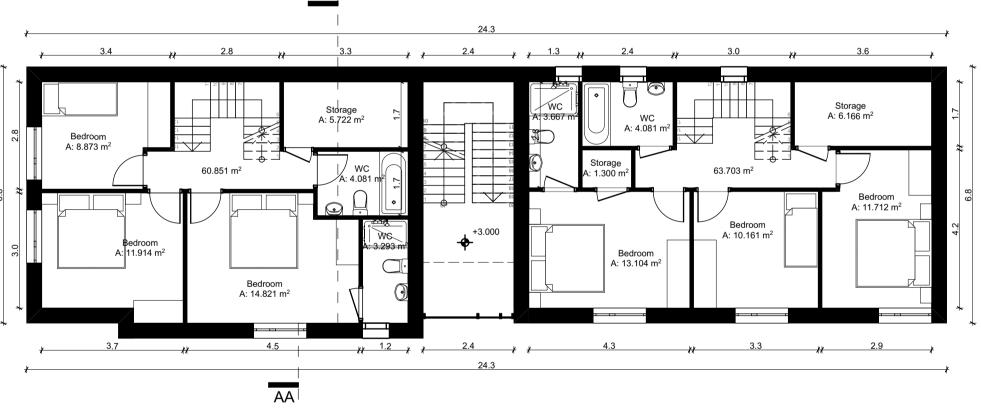
DAVEY + SMITH ARCHITECTS

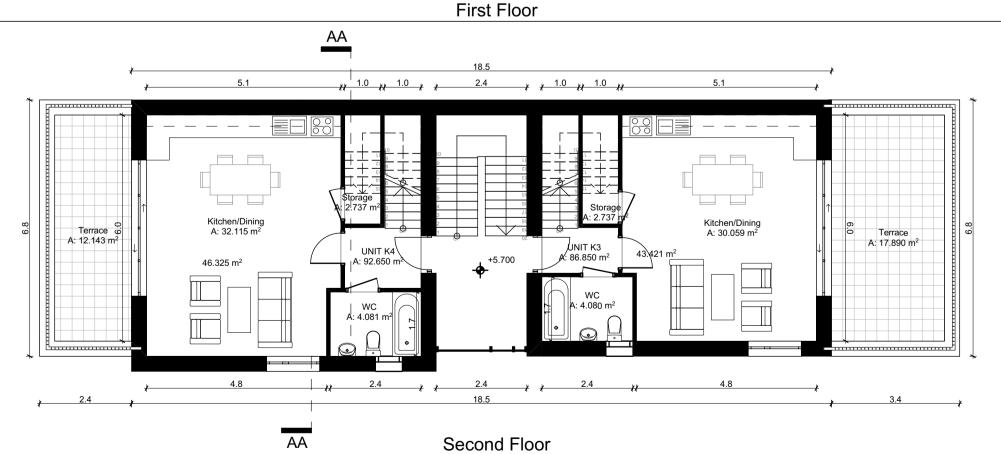
DAVEY+SMITH ARCHITECTS | 13 SEAPOINT BUILDING, 44/45 CLONTARF ROAD, CLONTARF, DUBLIN 3 | PH: 01 2447638 | EMAIL: info@davey-smith.com | WEB: www.davey-smith.com Layout ID: DUPI03-Project: Boherboy Drawing Name: DUPLEX BLOCK I Sections, Elevations











	Duplex Unit K1		
Name	Proposed Area	DoHPCLG Area Min.	
Duplex K1 - 3 Bed Unit	110.6 m <sup>2</sup>	90.0 m <sup>2</sup>	Du
	Space Provision & Room S	Bizes	
Area Type	Proposed Area	DoHPCLG Area Min.	
Aggregate Bedroom Area	35.6 m <sup>2</sup>	31.5 m <sup>2</sup>	Α
Aggregate Living Area	38.4 m <sup>2</sup>	34.0 m <sup>2</sup>	A
	Storage Provision		
Area Type	Proposed Area	DoHPCLG Area Min.	
Storage	9.0 m <sup>2</sup>	9.0 m <sup>2</sup>	S

1:100

	Duplex Unit K2	
Name	Proposed Area	DoHPCLG Area Min.
Duplex K2 - 3 Bed Unit	118.4 m <sup>2</sup>	90.0 m <sup>2</sup>
\$	Space Provision & Room	Sizes
Area Type	Proposed Area	DoHPCLG Area Min.
Aggregate Bedroom Area	34.9 m <sup>2</sup>	31.5 m <sup>2</sup>
Aggregate Living Area	38.6 m <sup>2</sup>	34.0 m <sup>2</sup>
	Storage Provision	
Area Type	Proposed Area	DoHPCLG Area Min.
Storage	12.0 m <sup>2</sup>	9.0 m <sup>2</sup>

SCHEDULE OF ACCOMODATION				
Floor	Duplex Unit	Beds	Quantity	Net Area
Ground Floo	r			
	UNIT K2	3 BED	1	118.44
	UNIT K1	3 BED	1	110.61
			2	229.05 m <sup>2</sup>
Second Floo	r			
	UNIT K4	2 BED	1	92.65
	UNIT K3	2 BED	1	86.85
			2	179.50 m <sup>2</sup>
			4	408.55 m <sup>2</sup>

1:100

1:100

	Duplex Unit K3		
Name	Proposed Area	DoHPCLG Area Min.	
Duplex K3 - 2 Bed Unit	86.8 m <sup>2</sup>	73.0 m <sup>2</sup>	
	Space Provision & Room S	izes	
Area Type	Proposed Area DoHPCLG Area Min		
Aggregate Bedroom Area	25.8 m <sup>2</sup>	24.4 m <sup>2</sup>	
Aggregate Living Area	30.1 m <sup>2</sup>	30.0 m <sup>2</sup>	
	Storage Provision		
Area Type	Proposed Area	DoHPCLG Area Min.	
Storage	7.6 m <sup>2</sup>	6.0 m <sup>2</sup>	

	Duplex Unit K4	
Name	Proposed Area	DoHPCLG Area Min.
Duplex K4 - 2 Bed Unit	92.6 m <sup>2</sup>	73.0 m <sup>2</sup>
S	pace Provision & Room Si	zes
Area Type	Proposed Area	DoHPCLG Area Min.
Aggregate Bedroom Area	28.7 m <sup>2</sup>	24.4 m <sup>2</sup>
Aggregate Living Area	32.1 m <sup>2</sup>	30.0 m <sup>2</sup>
	Storage Provision	
Area Type	Proposed Area	DoHPCLG Area Min.
Storage	7.6 m <sup>2</sup>	6.0 m <sup>2</sup>

### Notes

Do not scale from this drawing.

Refer to Architects Site Plan Drawing PL02 for North orientation of each units and handing.

Levels on unit type drwaings are given relative to 0.00 FFL of the unit type. Refer to Architects Site Plan Drawing PL02 for specific FFLs of each unit relative to Malin Head datum level.

Use figured dimensions only.

All errors and omissions to be reported to the Architect.

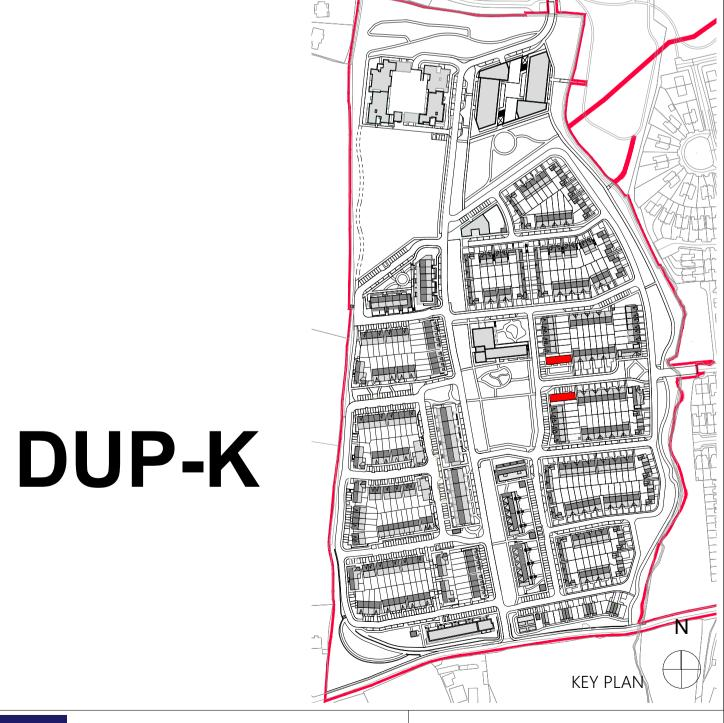
This drawing is to be read in conjunction with relevant consultant's drawings.

This drawing is for planning purposes only and not for construction.

This drawing or design may not be reproduced without permission.

NOTES ON FINISHES: ROOF: TO BE FINISHED IN SLATE OR CONCRETE ROOF TILES IN SELECTED COLOUR OR SIMILAR APPROVED SELECTED CLAY BRICKWORK WHERE INDICATED WALLS: OTHERWISE SELECTED SELF-COLOURED RENDER JOINERY: ALL WINDOWS AND DOORS, FRAMES AND LEAFS TO BE ALUMINIUM POWDER COATED TO APPROVED COLOUR OR UPVC OR PAINTED TIMBER TO APPROVED COLOUR. OBSCURE GLAZING WHERE INDICATED TO SENSITIVE WINDOWS. RAINWATER GOODS: GUTTERS, DOWNPIPES AND FIXINGS TO BE uPVC OR ALUMINIUM POWDER COATED TO SELECTED COLOUR TO MATCH ROOF SLATES. SOLAR PANELS: INDICATIVE SOLAR PANEL POSITION, FINAL SOLAR PANEL POSITION DEPENDS ON HOUSE ORIENTATION. THE SOLAR PANELS INDICATED ARE A PROVISIONAL OPTION TO SATISFY RENEWABLE ENERGY REQUIREMENTS OF BUILDING REGULATIONS PART L.

SOLAR PANELS MAY BE OMITTED IN FAVOUR OF ALTERNATIVE RENEWABLE ENERGY OPTIONS.



IAI Planning Application

DAVEY + SMITH
ARCHITECTS

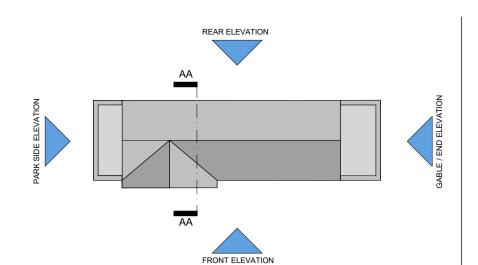
DAVEY+SMITH ARCHITECTS I 13 SEAPOINT BUILDING, 44/45 CLONTARF ROAD, CLONTARF, DUBLIN 3 | PH: 01 2447638 | EMAIL: info@davey-smith.com | WEB: www.davey-smith.com |

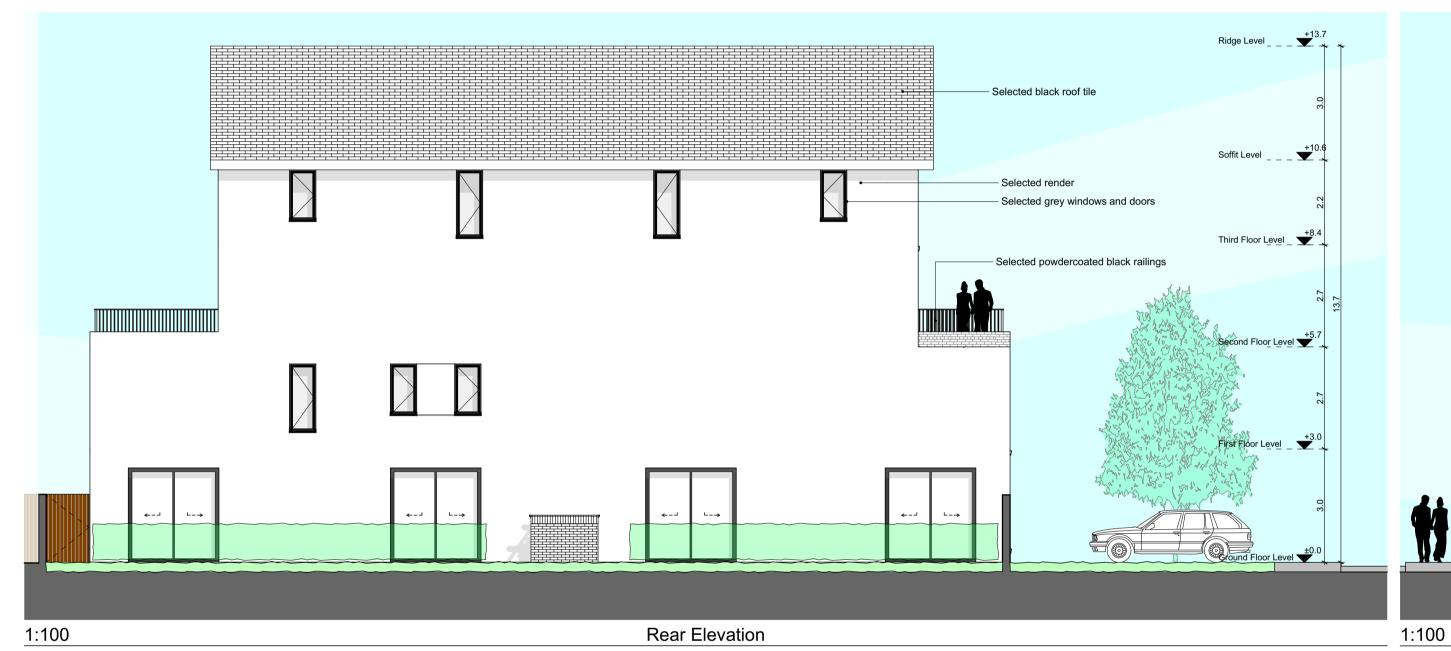
Layout ID: DUPK01 - DUPLEX BLOCK K
Project: Boherboy

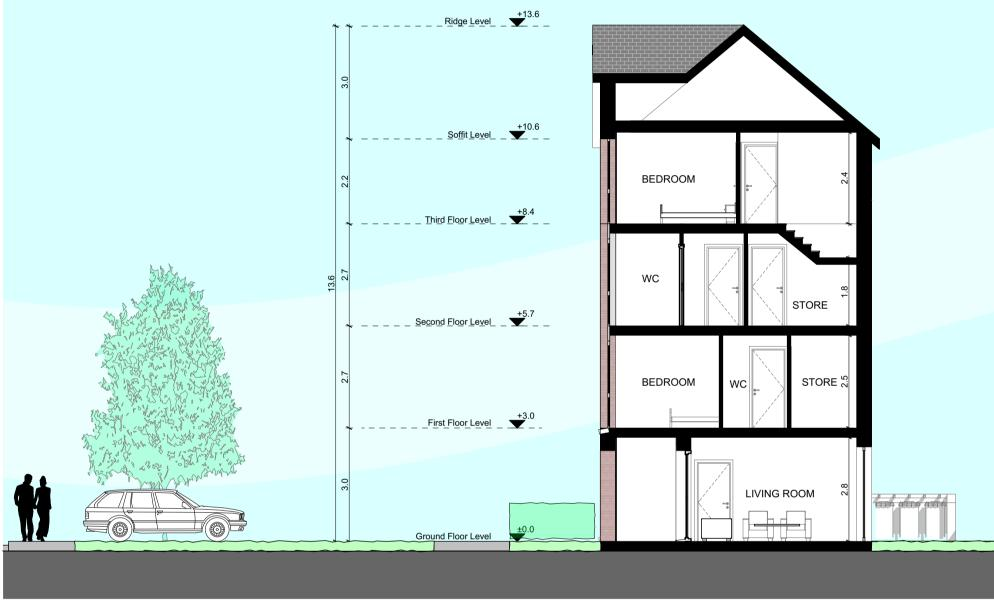
Dave: PLANNING
Date: 21/03/2022

Drawing Name: Plans, Elevations, Sections

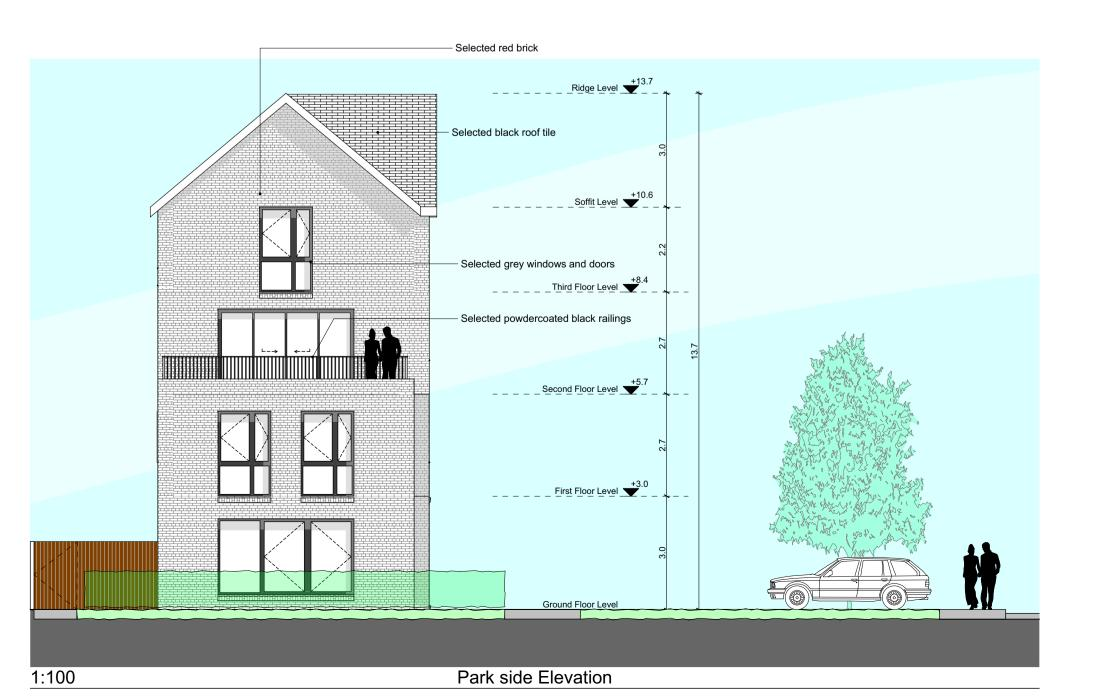


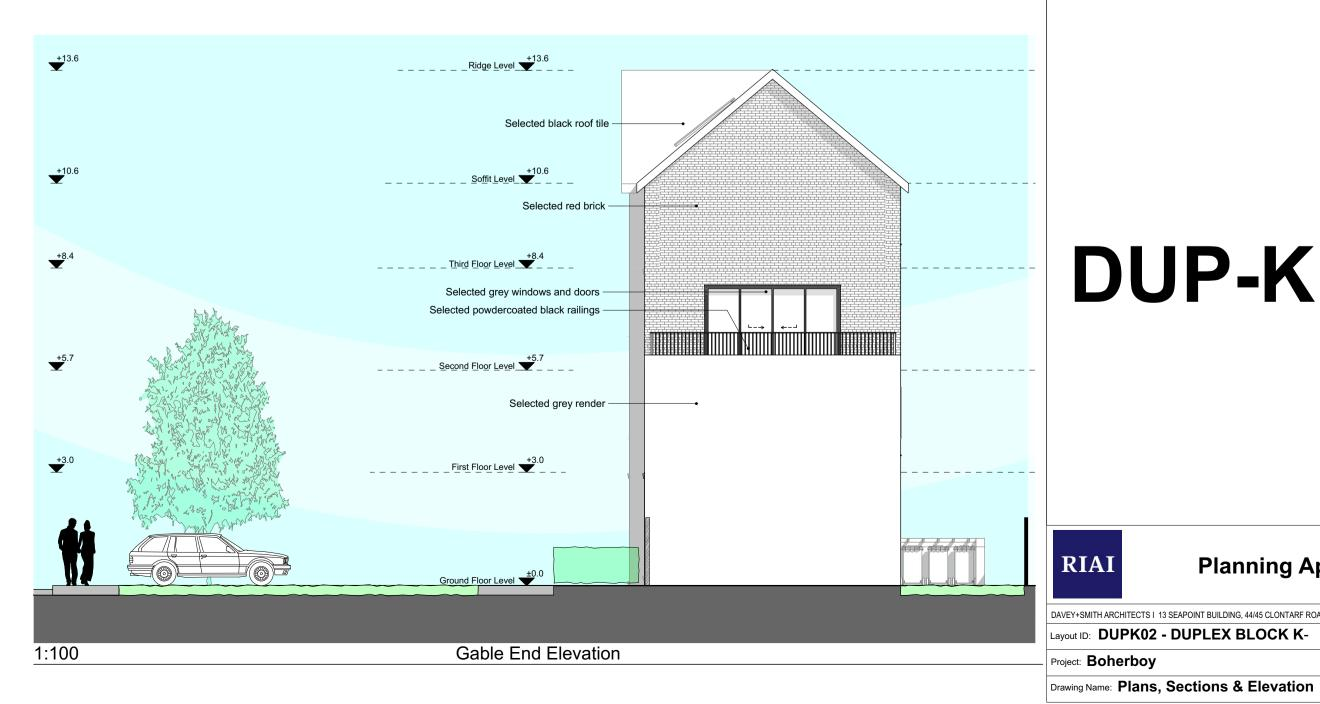






Section AA





Refer to Architects Site Plan Drawing PL02 for North orientation of each units and

Levels on unit type drwaings are given relative to 0.00 FFL of the unit type. Refer to Architects Site Plan Drawing PL02 for specific FFLs of each unit relative to Malin Head datum level.

Do not scale from this drawing.

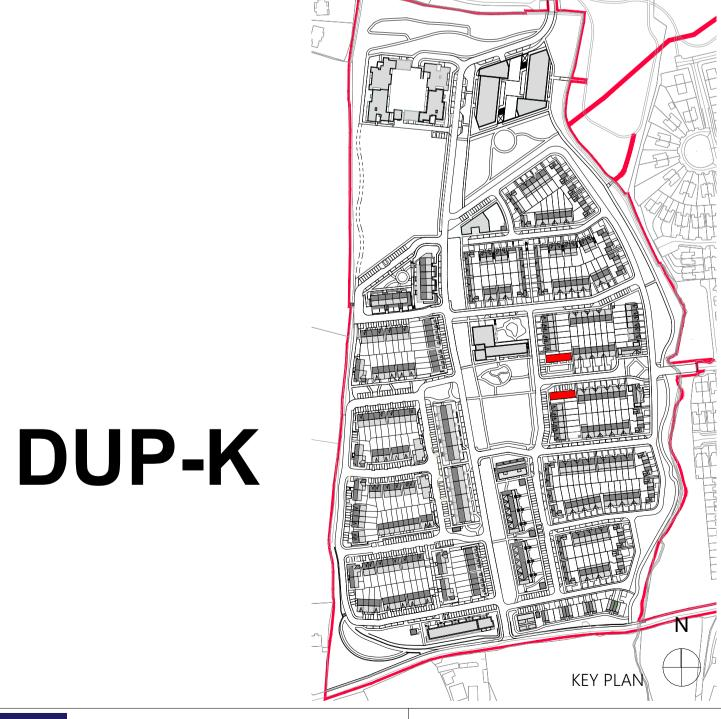
Use figured dimensions only.

All errors and omissions to be reported to the Architect.

This drawing is to be read in conjunction with relevant consultant's drawings.

This drawing is for planning purposes only and not for construction. This drawing or design may not be reproduced without permission.

NOTES ON FINISHES: ROOF: TO BE FINISHED IN SLATE OR CONCRETE ROOF TILES IN SELECTED COLOUR OR SIMILAR APPROVED SELECTED CLAY BRICKWORK WHERE INDICATED WALLS: OTHERWISE SELECTED SELF-COLOURED RENDER JOINERY: ALL WINDOWS AND DOORS, FRAMES AND LEAFS TO BE ALUMINIUM POWDER COATED TO APPROVED COLOUR OR UPVC OR PAINTED TIMBER TO APPROVED COLOUR. OBSCURE GLAZING WHERE INDICATED TO SENSITIVE WINDOWS. RAINWATER GOODS: GUTTERS, DOWNPIPES AND FIXINGS TO BE uPVC OR ALUMINIUM POWDER COATED TO SELECTED COLOUR TO MATCH ROOF SLATES. SOLAR PANELS: INDICATIVE SOLAR PANEL POSITION, FINAL SOLAR PANEL POSITION DEPENDS ON HOUSE ORIENTATION. THE SOLAR PANELS INDICATED ARE A PROVISIONAL OPTION TO SATISFY RENEWABLE ENERGY REQUIREMENTS OF BUILDING REGULATIONS PART L. SOLAR PANELS MAY BE OMITTED IN FAVOUR OF ALTERNATIVE RENEWABLE ENERGY OPTIONS.

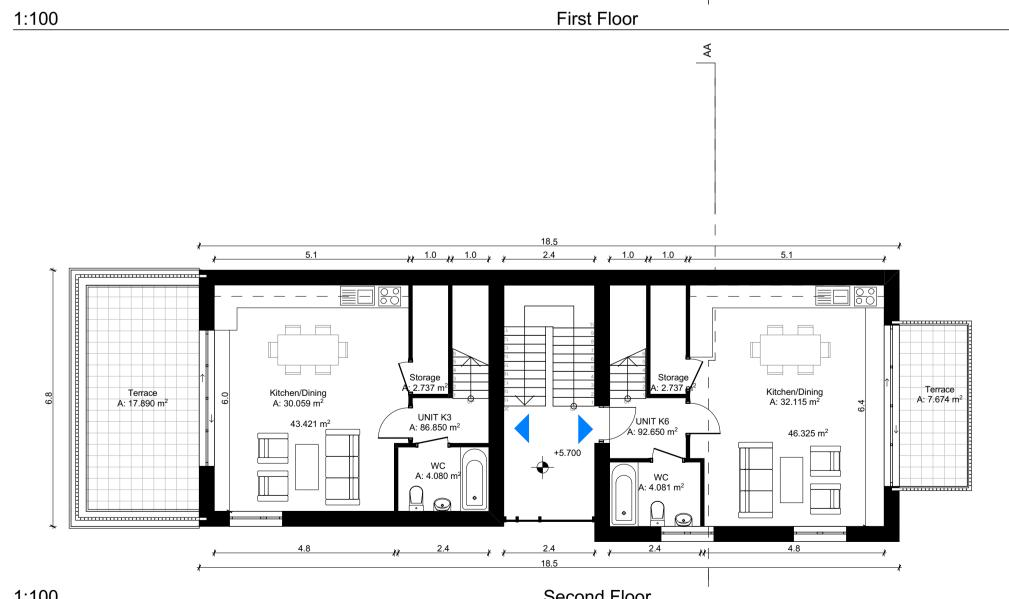


**Planning Application** 

DAVEY + SMITH ARCHITECTS

DAVEY+SMITH ARCHITECTS I 13 SEAPOINT BUILDING, 44/45 CLONTARF ROAD, CLONTARF, DUBLIN 3 | PH: 01 2447638 | EMAIL: info@davey-smith.com | WEB: www.davey-smith.com Layout ID: DUPK02 - DUPLEX BLOCK K-Project: **Boherboy** 





SCHEDULE	OF ACCOMO	DATION		
Floor	Duplex Unit	Beds	Quantity	Net Area
Ground Floor	•			
	UNIT K2	3 BED	1	118.44
	UNIT K5	3 BED	1	107.56
			2	226.00 m <sup>2</sup>
Second Floor	•			
	UNIT K6	2 BED	1	92.65
	UNIT K3	2 BED	1	86.85
			2	179.50 m <sup>2</sup>
			4	405.50 m <sup>2</sup>

	Duplex Unit K3	
Name	Proposed Area	DoHPCLG Area Min.
Duplex K3 - 2 Bed Unit	86.8 m <sup>2</sup>	73.0 m <sup>2</sup>
	Space Provision & Room S	izes
Area Type	Proposed Area	DoHPCLG Area Min.
Aggregate Bedroom Area	25.8 m <sup>2</sup>	24.4 m <sup>2</sup>
Aggregate Living Area	30.1 m <sup>2</sup>	30.0 m <sup>2</sup>
	Storage Provision	
Area Type	Proposed Area	DoHPCLG Area Min.
Storage	7.6 m <sup>2</sup>	6.0 m <sup>2</sup>

1:100	Second Floor			
Duplex Unit K5			Dup	
Name	Proposed Area	DoHPCLG Area Min.	Name	Propo
Duplex K5 - 3 Bed Unit	107.6 m <sup>2</sup>	90.0 m <sup>2</sup>	Duplex K2 - 3 Bed Unit	118.4 m <sup>2</sup>
5	Space Provision & Room S	izes	\$	Space Provi
Area Type	Proposed Area	DoHPCLG Area Min.	Area Type	Propo
Aggregate Bedroom Area	33.6 m <sup>2</sup>	31.5 m <sup>2</sup>	Aggregate Bedroom Area	34.9 m <sup>2</sup>
Aggregate Living Area	37.9 m <sup>2</sup>	34.0 m <sup>2</sup>	Aggregate Living Area	38.6 m <sup>2</sup>
	Storage Provision			Stora
Area Type	Proposed Area	DoHPCLG Area Min.	Area Type	Propo
Storage	9.1 m <sup>2</sup>	9.0 m <sup>2</sup>	Storage	12.0 m <sup>2</sup>

	Duplex Unit K2	
Name	Proposed Area	DoHPCLG Area Min.
uplex K2 - 3 Bed Unit	118.4 m <sup>2</sup>	90.0 m <sup>2</sup>
	Space Provision & Room S	Sizes
Area Type	Proposed Area	DoHPCLG Area Min.
Aggregate Bedroom Area	34.9 m <sup>2</sup>	31.5 m <sup>2</sup>
Aggregate Living Area	38.6 m <sup>2</sup>	34.0 m <sup>2</sup>
	Storage Provision	
Area Type	Proposed Area	DoHPCLG Area Min.
Storage	12.0 m <sup>2</sup>	9.0 m <sup>2</sup>

Name	Proposed Area	DoHPCLG Area Min.			
Ouplex K4 - 2 Bed Unit	92.6 m <sup>2</sup>	73.0 m <sup>2</sup>			
Space Provision & Room Sizes					
Area Type	Proposed Area	DoHPCLG Area Min.			
Aggregate Bedroom Area	28.7 m <sup>2</sup>	24.4 m <sup>2</sup>			
Aggregate Living Area	32.1 m <sup>2</sup>	30.0 m <sup>2</sup>			
Storage Provision					
Area Type	Proposed Area	DoHPCLG Area Min.			
Storage	7.6 m <sup>2</sup>	6.0 m <sup>2</sup>			

### lotes

Refer to Architects Site Plan Drawing PL02 for North orientation of each units and handing.

Levels on unit type drwaings are given relative to 0.00 FFL of the unit type. Refer to Architects Site Plan Drawing PL02 for specific FFLs of each unit relative to Malin Head datum level.

Do not scale from this drawing.

Use figured dimensions only.

All errors and omissions to be reported to the Architect.

This drawing is to be read in conjunction with relevant consultant's drawings.

This drawing is for planning purposes only and not for construction. This drawing or design may not be reproduced without permission.

NOTES ON FINISHES:

ROOF:

TO BE FINISHED IN SLATE OR CONCRETE ROOF
TILES IN SELECTED COLOUR OR SIMILAR APPROVED

WALLS:

SELECTED CLAY BRICKWORK WHERE INDICATED OTHERWISE SELECTED SELF-COLOURED RENDER

JOINERY:

ALL WINDOWS AND DOORS, FRAMES AND LEAFS TO BE ALUMINIUM POWDER COATED TO APPROVED COLOUR OR UPVC OR PAINTED TIMBER TO APPROVED COLOUR.

WINDOWS.

RAINWATER GOODS:

GUTTERS, DOWNPIPES AND FIXINGS TO BE uPVC OR ALUMINIUM POWDER COATED TO SELECTED COLOUR

OBSCURE GLAZING WHERE INDICATED TO SENSITIVE

TO MATCH ROOF SLATES.

SOLAR PANELS:

INDICATIVE SOLAR PANEL POSITION, FINAL SOLAR PANEL POSITION DEPENDS ON HOUSE ORIENTATION. THE SOLAR PANELS INDICATED ARE A PROVISIONAL OPTION TO SATISFY RENEWABLE ENERGY REQUIREMENTS OF BUILDING REGULATIONS PART L. SOLAR PANELS MAY BE OMITTED IN FAVOUR OF ALTERNATIVE RENEWABLE ENERGY OPTIONS.



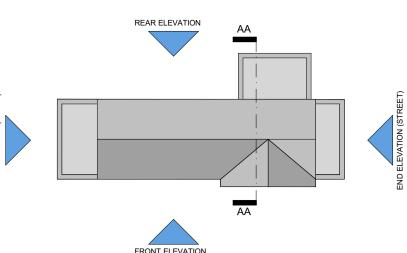


Planning Application

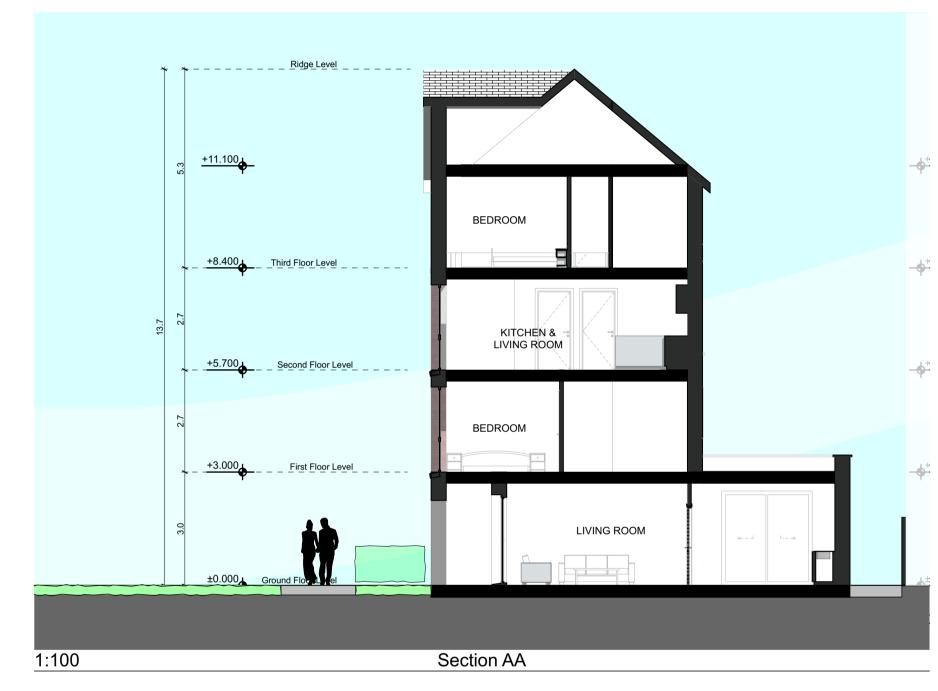
DAVEY + SMITH

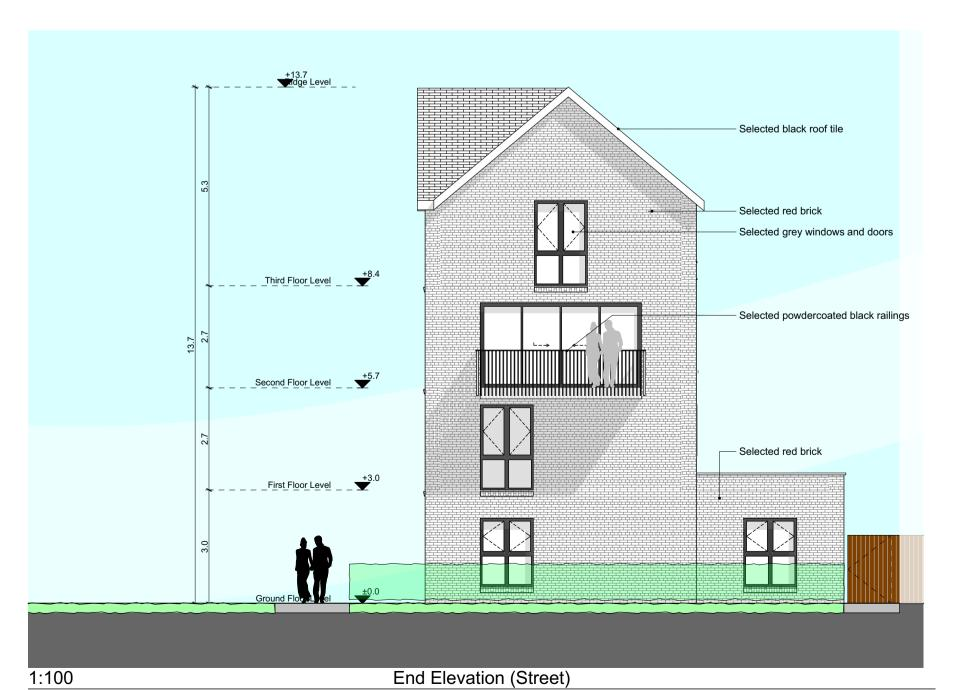
ARCHITECTS

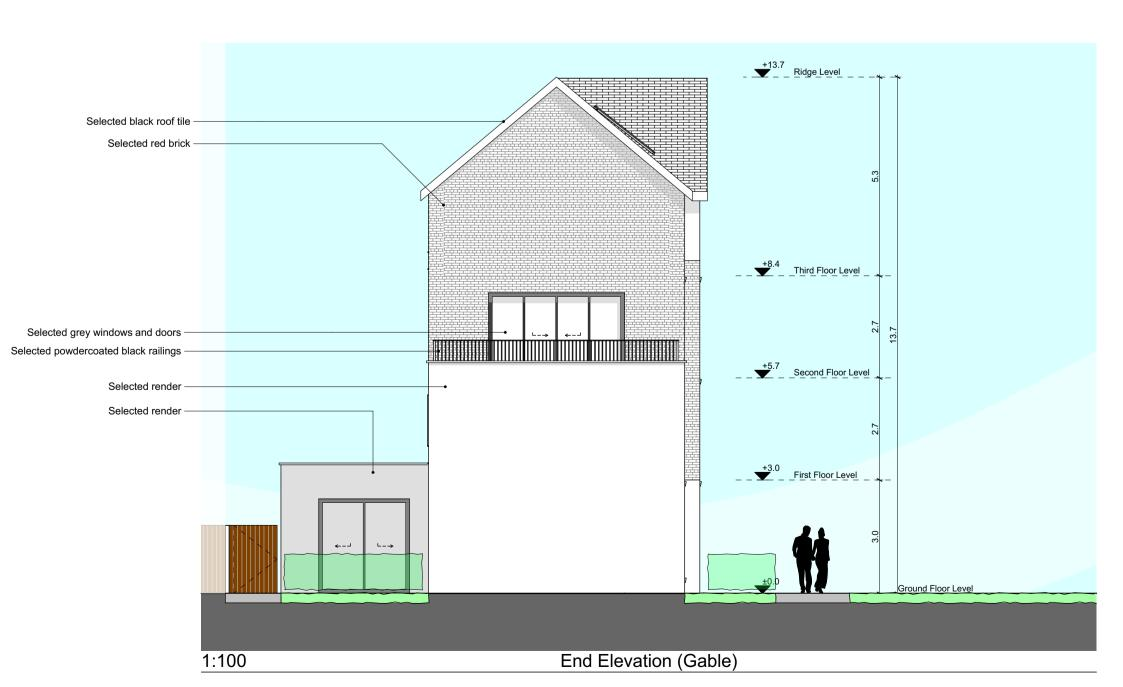












Refer to Architects Site Plan Drawing PL02 for North orientation of each units and

Levels on unit type drwaings are given relative to 0.00 FFL of the unit type. Refer to Architects Site Plan Drawing PL02 for specific FFLs of each unit relative to Malin Head datum level.

Do not scale from this drawing.

Use figured dimensions only.

All errors and omissions to be reported to the Architect.

This drawing is to be read in conjunction with relevant consultant's drawings.

This drawing is for planning purposes only and not for construction. This drawing or design may not be reproduced without permission.

NOTES ON FINISHES:

ROOF:

TO BE FINISHED IN SLATE OR CONCRETE ROOF TILES IN SELECTED COLOUR OR SIMILAR APPROVED

SELECTED CLAY BRICKWORK WHERE INDICATED OTHERWISE SELECTED SELF-COLOURED RENDER

OBSCURE GLAZING WHERE INDICATED TO SENSITIVE

JOINERY:

WALLS:

ALL WINDOWS AND DOORS, FRAMES AND LEAFS TO BE ALUMINIUM POWDER COATED TO APPROVED COLOUR OR UPVC OR PAINTED TIMBER TO APPROVED COLOUR.

WINDOWS.

RAINWATER GOODS:

GUTTERS, DOWNPIPES AND FIXINGS TO BE uPVC OR ALUMINIUM POWDER COATED TO SELECTED COLOUR

TO MATCH ROOF SLATES.

SOLAR PANELS:

INDICATIVE SOLAR PANEL POSITION, FINAL SOLAR PANEL POSITION DEPENDS ON HOUSE ORIENTATION. THE SOLAR PANELS INDICATED ARE A PROVISIONAL OPTION TO SATISFY RENEWABLE ENERGY REQUIREMENTS OF BUILDING REGULATIONS PART L. SOLAR PANELS MAY BE OMITTED IN FAVOUR OF ALTERNATIVE RENEWABLE ENERGY OPTIONS.





**Planning Application** 

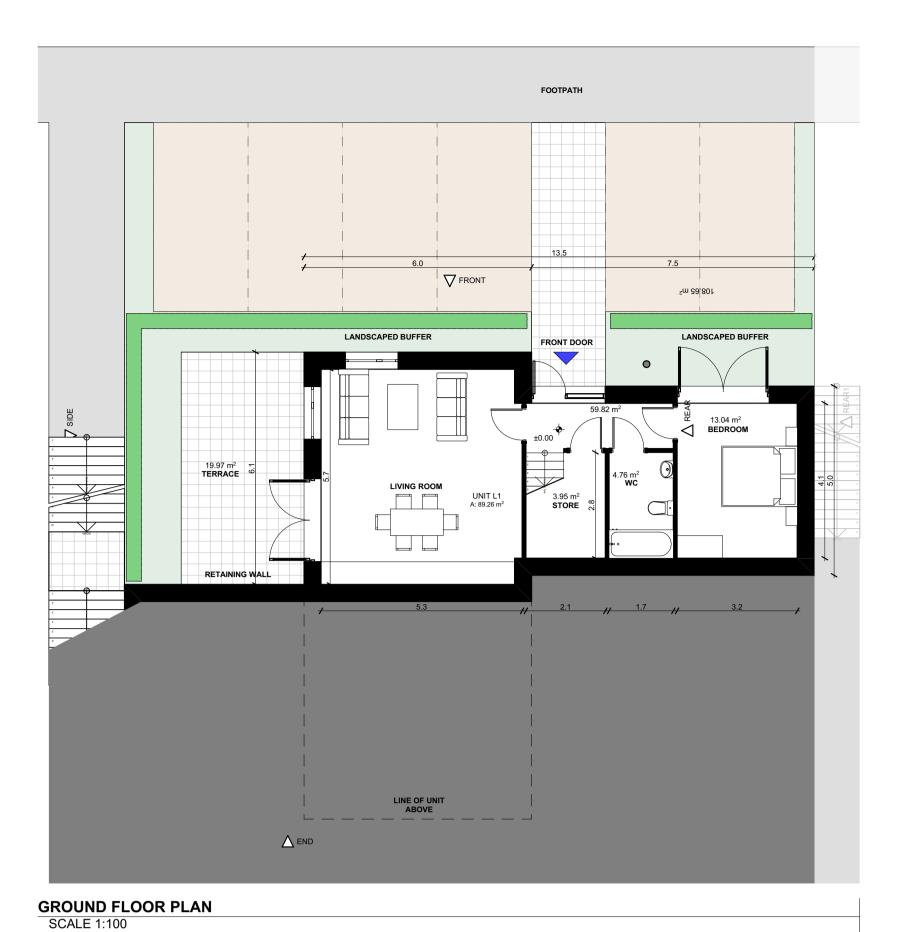
DAVEY + SMITH ARCHITECTS

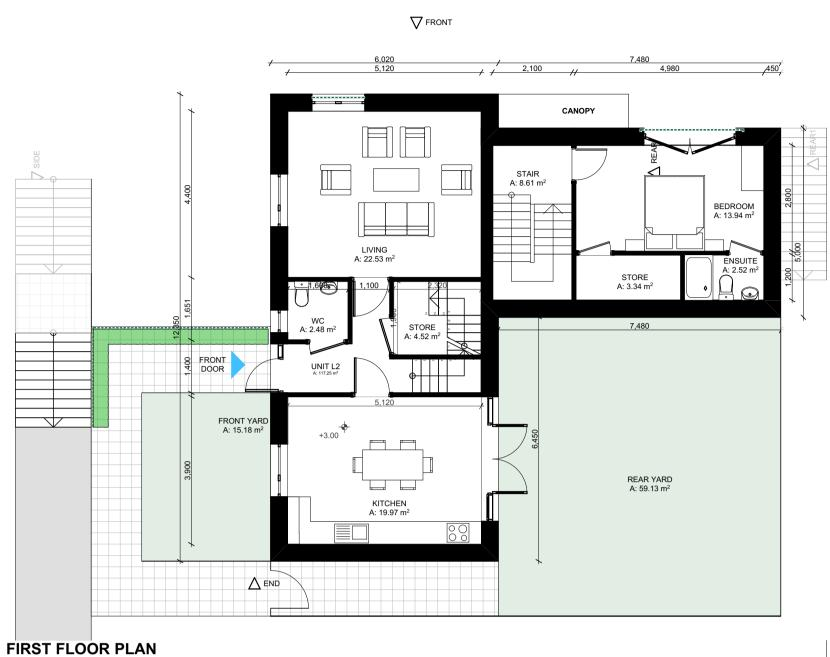
DAVEY+SMITH ARCHITECTS I 13 SEAPOINT BUILDING, 44/45 CLONTARF ROAD, CLONTARF, DUBLIN 3 | PH: 01 2447638 | EMAIL: info@davey-smith.com | WEB: www.davey-smith.com Layout ID: DUPK1-02 - DUPLEX BLOCK K-Project: Boherboy

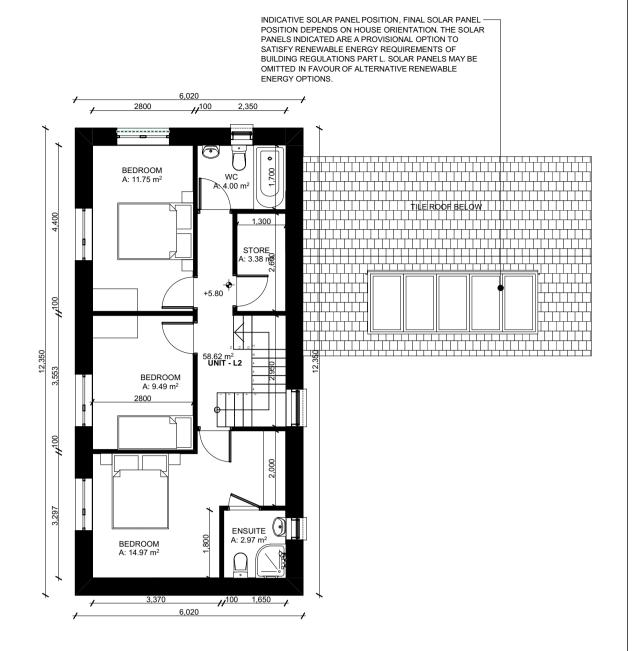
L

HIS DRAWING TO BE READ IN CONJUNCTION WITH RELEVANT CONSULTANTS DRAWINGS - NOTIFY ARCHITECTS OF ANY DISCREPANCIES - CHECK DIMENSIONS ON-SITE - USE FIGURE DIMENSIONS ONLY - COPYRIGHT RESERVED FOR DAVEY & SMITH ARCHITECTS LTD

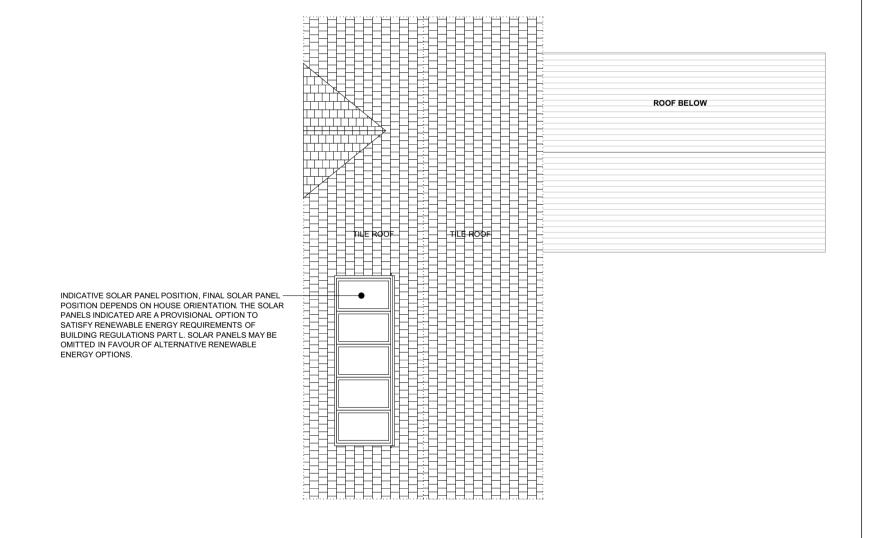
Drawing Name: Sections & Elevation







SECOND FLOOR PLAN
SCALE 1:100



Roof Plan SCALE 1:100

Duplex Unit L1					
Name	Proposed Area	DoHPCLG Area Min.			
Duplex L1 - 2 Bed Unit	89.26 m <sup>2</sup>	73.0 m <sup>2</sup>			
Duplex Unit L1 - Space Provision & Room Sizes					
Area Type	Proposed Area	DoHPCLG Area Min.			
Aggregate Bedroom Area	26.98 m <sup>2</sup>	24.4 m <sup>2</sup>			
Aggregate Living Area	30.0 m <sup>2</sup>	30.0 m <sup>2</sup>			
Duplex Unit L1 - Storage Provision					
Area Type	Proposed Area	DoHPCLG Area Min.			
Storage	7.3 m <sup>2</sup>	6.0 m <sup>2</sup>			

Duplex Unit L2					
Name	Proposed Area	DoHPCLG Area Min.			
Duplex L2 - 3 Bed Unit	117.25 m <sup>2</sup>	90.0 m <sup>2</sup>			
Duplex Unit L2 - Space Provision & Room Sizes					
Area Type	Proposed Area	DoHPCLG Area Min.			
Aggregate Bedroom Area	36.2 m <sup>2</sup>	31.5 m <sup>2</sup>			
Aggregate Living Area	42.5 m <sup>2</sup>	34.0 m <sup>2</sup>			
Duplex Unit L2 - Storage Provision					
Area Type	Proposed Area	DoHPCLG Area Min.			
Storage	9.0 m <sup>2</sup>	9.0 m <sup>2</sup>			

SCALE 1:100

## Notes

Refer to Architects Site Plan Drawing PL02 for North orientation of each units and handing.

Levels on unit type drwaings are given relative to Malin Head datum level.

Do not scale from this drawing.

Use figured dimensions only.

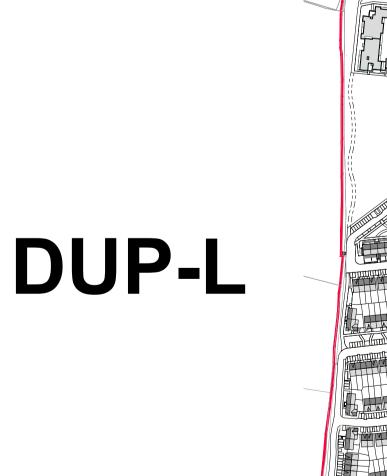
All errors and omissions to be reported to the Architect.

This drawing is to be read in conjunction with relevant consultant's drawings.

This drawing is for planning purposes only and not for construction.

This drawing or design may not be reproduced without permission.

NOTES ON FINISHES: TO BE FINISHED IN SLATE OR CONCRETE ROOF ROOF: TILES IN SELECTED COLOUR OR SIMILAR APPROVED WALLS: SELECTED CLAY BRICKWORK WHERE INDICATED OTHERWISE SELECTED SELF-COLOURED RENDER JOINERY: ALL WINDOWS AND DOORS, FRAMES AND LEAFS TO BE ALUMINIUM POWDER COATED TO APPROVED COLOUR OR UPVC OR PAINTED TIMBER TO APPROVED COLOUR. OBSCURE GLAZING WHERE INDICATED TO SENSITIVE WINDOWS. RAINWATER GOODS: GUTTERS, DOWNPIPES AND FIXINGS TO BE uPVC OR ALUMINIUM POWDER COATED TO SELECTED COLOUR TO MATCH ROOF SLATES. SOLAR PANELS: INDICATIVE SOLAR PANEL POSITION, FINAL SOLAR PANEL POSITION DEPENDS ON HOUSE ORIENTATION. THE SOLAR PANELS INDICATED ARE A PROVISIONAL OPTION TO SATISFY RENEWABLE ENERGY REQUIREMENTS OF BUILDING REGULATIONS PART L. SOLAR PANELS MAY BE OMITTED IN FAVOUR OF ALTERNATIVE RENEWABLE ENERGY OPTIONS.





Planning Application

DAVEY + SMITH
ARCHITECTS

DAVEY+SMITH ARCHITECTS I 13 SEAPOINT BUILDING, 44/45 CLONTARF ROAD, CLONTARF, DUBLIN 3 I PH: 01 2447638 I EMAIL: info@davey-smith.com I WEB: www.davey-smith.com

Layout ID: DUP-L-01 - DUPLEX BLOCK L
Project: Boherboy

Date: 21/03/2022

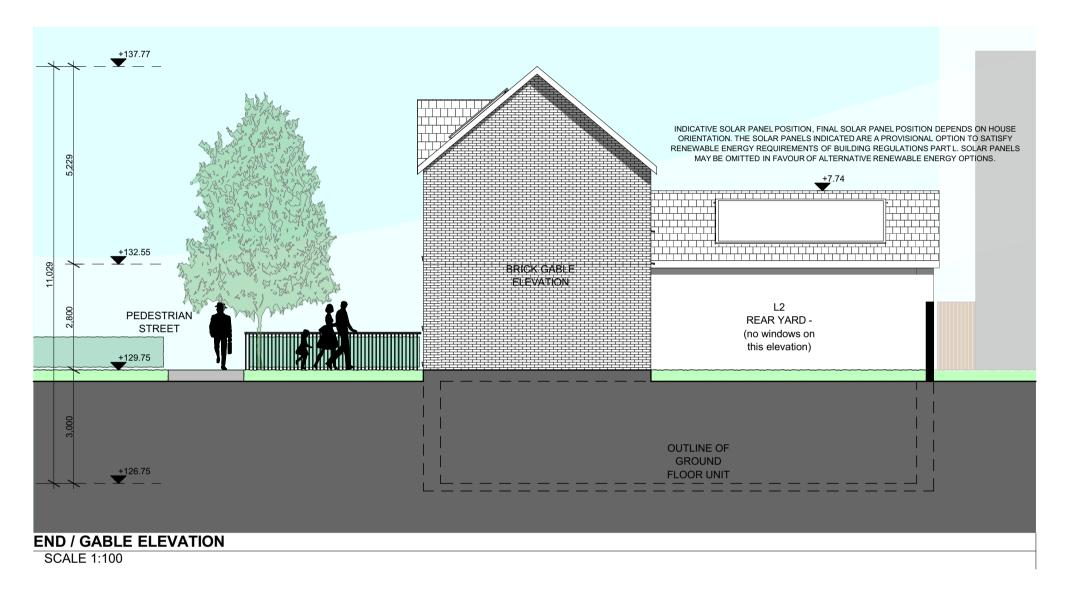
Drawing Name: SPLIT LEVEL PLANS

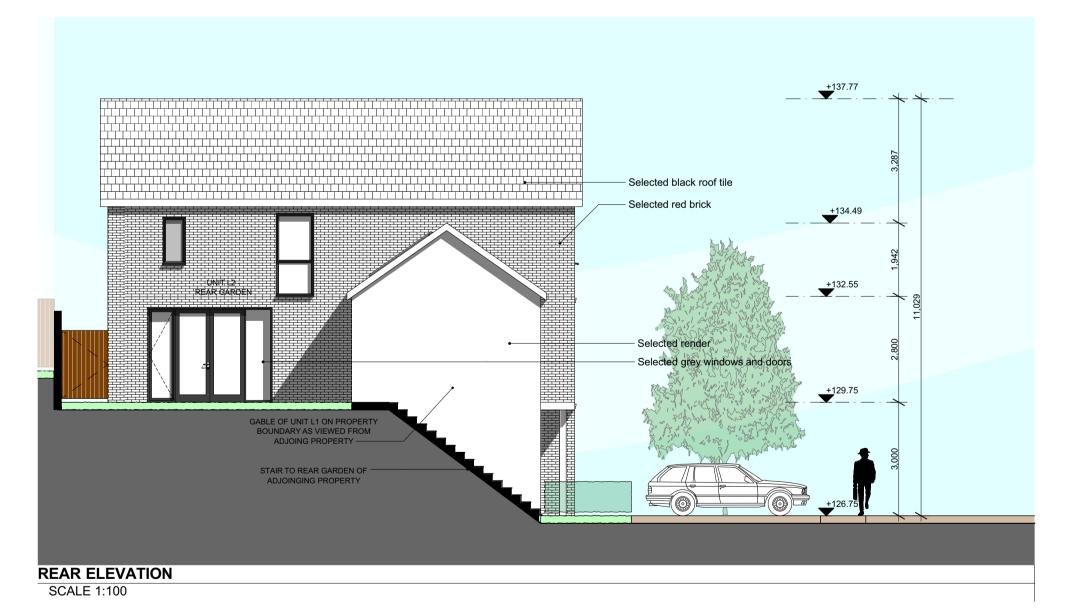




SIDE ELEVATION

SCALE 1:100







FRONT ELEVATION

GABLE END ELEVATION

Refer to Architects Site Plan Drawing PL02 for North orientation of each units and

Levels on unit type drwaings are given relative to Malin Head datum level.

Do not scale from this drawing.

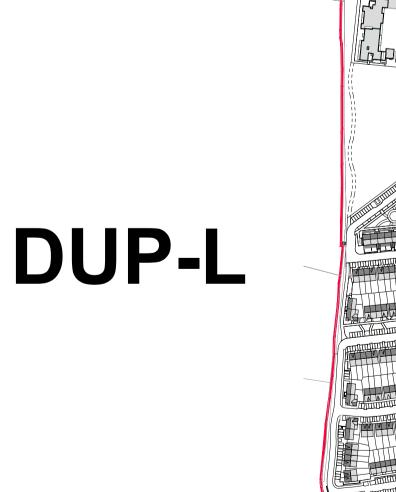
Use figured dimensions only.

All errors and omissions to be reported to the Architect.

This drawing is to be read in conjunction with relevant consultant's drawings. This drawing is for planning purposes only and not for construction.

This drawing or design may not be reproduced without permission.

NOTES ON FINISHES: ROOF: TO BE FINISHED IN SLATE OR CONCRETE ROOF TILES IN SELECTED COLOUR OR SIMILAR APPROVED SELECTED CLAY BRICKWORK WHERE INDICATED WALLS: OTHERWISE SELECTED SELF-COLOURED RENDER JOINERY: ALL WINDOWS AND DOORS, FRAMES AND LEAFS TO BE ALUMINIUM POWDER COATED TO APPROVED COLOUR OR UPVC OR PAINTED TIMBER TO APPROVED COLOUR. OBSCURE GLAZING WHERE INDICATED TO SENSITIVE WINDOWS. RAINWATER GOODS: GUTTERS, DOWNPIPES AND FIXINGS TO BE uPVC OR ALUMINIUM POWDER COATED TO SELECTED COLOUR TO MATCH ROOF SLATES. SOLAR PANELS: INDICATIVE SOLAR PANEL POSITION, FINAL SOLAR PANEL POSITION DEPENDS ON HOUSE ORIENTATION. THE SOLAR PANELS INDICATED ARE A PROVISIONAL OPTION TO SATISFY RENEWABLE ENERGY REQUIREMENTS OF BUILDING REGULATIONS PART L. SOLAR PANELS MAY BE OMITTED IN FAVOUR OF ALTERNATIVE RENEWABLE ENERGY OPTIONS.







**Planning Application** 

DAVEY + SMITH ARCHITECTS

DAVEY+SMITH ARCHITECTS I 13 SEAPOINT BUILDING, 44/45 CLONTARF ROAD, CLONTARF, DUBLIN 3 I PH: 01 2447638 I EMAIL: info@davey-smith.com I WEB: www.davey-smith.com Layout ID: DUP-L-02-Project: Boherboy Drawing Name: **SECTIONS & ELEVATIONS**